



Covid 19 – Staff Self Testing Lateral Flow Device

This guidance and associated materials have been coproduced by Scottish Borders Health and Social Care Partnership, Care Providers and Scottish Care to give support Covid 19 virus testing of staff delivering care to people in their own homes.

What are the benefits of testing?

Regular testing enables ongoing identification of the virus (in particular, staff who are asymptomatic) and is an additional layer of protection against the spread of the virus to those being care for, their family, colleagues, and the community.

It does not replace or mitigate the need for the other layers of the infection protection and control measures already in place including the use of Personal Protective Equipment (PPE).

How often are you required to undertake the test and when?

You are required to undertake the test twice a week, leaving three days between each test.

What happens after a positive test result?

You will be asked to follow current self isolation guidelines and arrange an PCR test. For non-Personal Care Assistants this will be done by your employer.

Will testing stop after staff have received their vaccinations?

Testing of social care staff will continue for a minimum of period of 3 months after both doses of the vaccination has been given.

COVID-19 self-testing Lateral Flow Device (LFD)



Additional information can be found at:

Coronavirus (COVID-19): adult care at home testing guidance - gov.scot (www.gov.scot)

Before you start have you:

Completed the: <u>Lateral flow test : competency assessment framework</u>

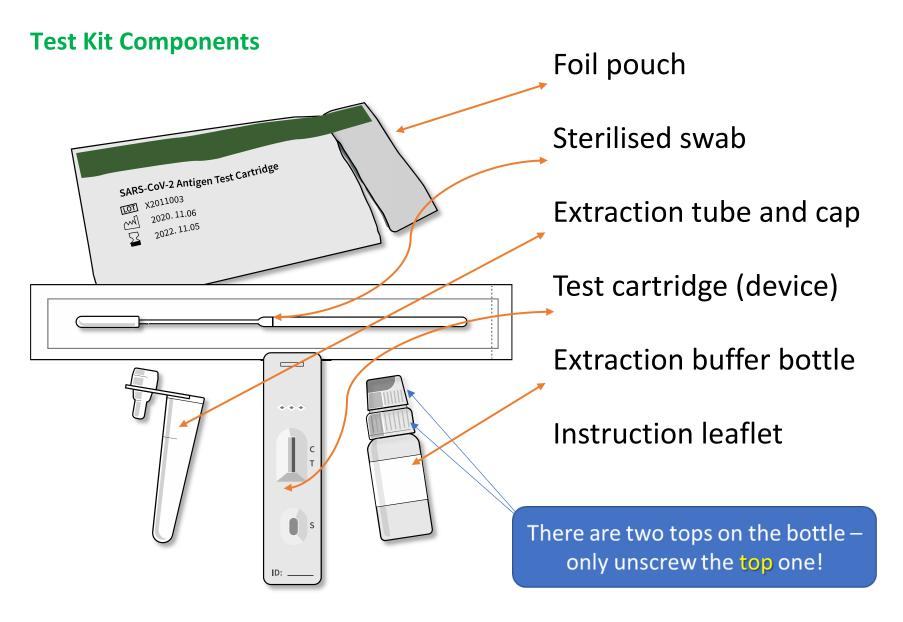
Watched the "How to undertake the test" video guidance https://vimeo.com/503143279

Accessed <u>www.covidtestingportal.scot</u>

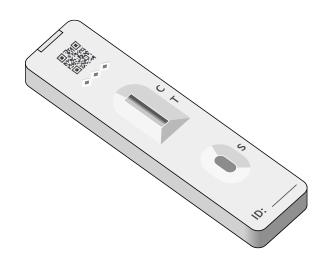
If you are having difficulties with any of the above, please contact your manager for assistance



- 1. Read and complete the <u>Lateral flow test</u>: competency assessment framework
- 2. Read the step by step guide below
- 3. Clean and dry test area before unpacking the test equipment
- 4. Undertake a throat and then nose swab sample after watching "How to undertake the test" video guidance https://vimeo.com/503143279
- 5. Process your sample and wait 30 minutes before reading the result
- 6. If positive contact your employer and arrange a PCR test
- 7. Record your result in the NSS Portal www.covidtestingportal.scot
- 8. Safely dispose of the test equipment
- 9. Repeat 3 days later




Preparing to take the test



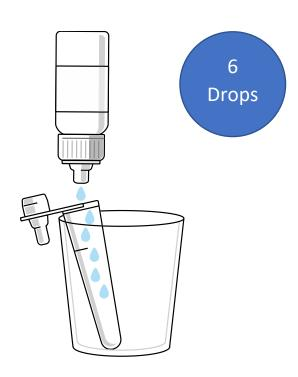
Place the test cartridge on a clean flat surface

Version 1 February 2021



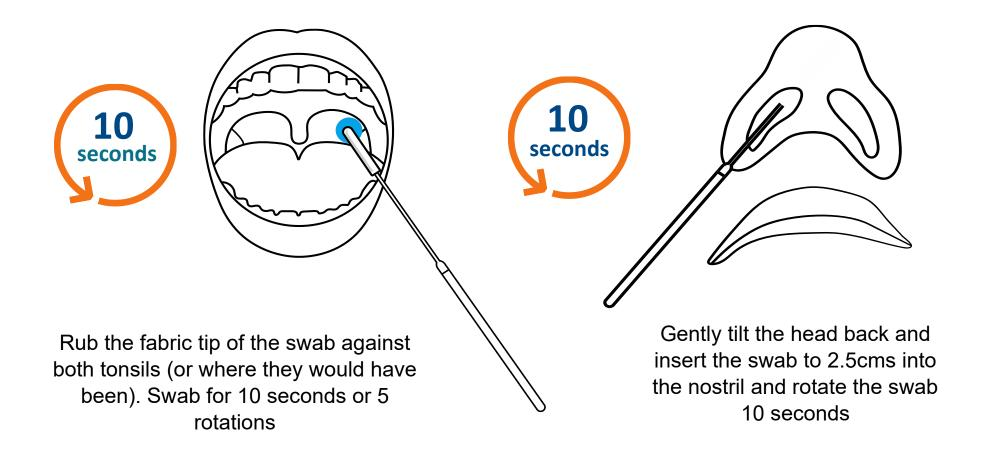
Place extraction tube in a small clean container

Page **6** of **16**



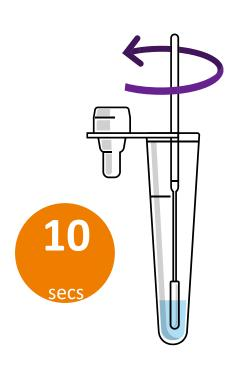
Hold solution bottle
vertically and dispense 6
drops only of test
solution into the
extraction tube

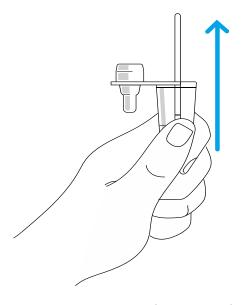
Taking the swap



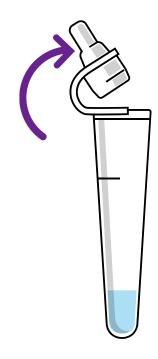
"How to undertake the test" video guidance https://vimeo.com/503143279

Performing the test



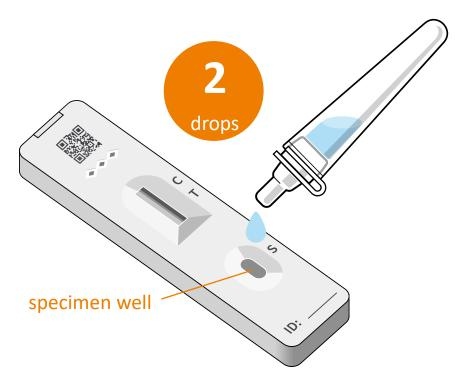


Remove the swab from the extraction tube and dispose into domestic rubbish bag



Tightly place the cap on the extraction tube

Completing the test



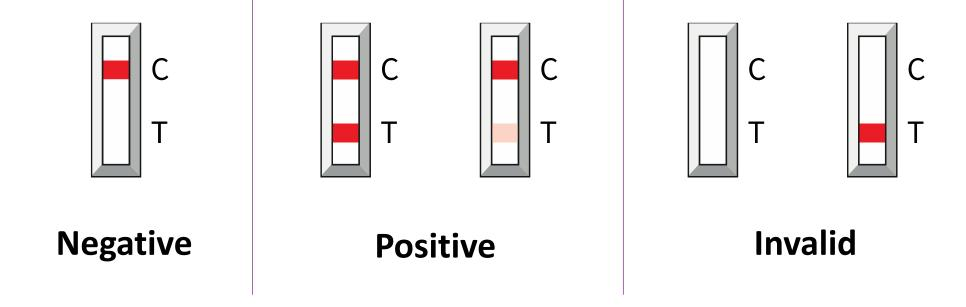
Dispense two drops of the specimen solution vertically into the specimen well on the device: marked S



Set a timer for 30 minutes!

Read the results

What results look like?



What to do when result is known

If the test if positive

You **cannot** go to work

You must contact your **employer** immediately to advise them and arrange a PCR test

You and your household must **self-isolate** in line with Scottish Government Guidelines

If the test if negative

You can go to work

If your test result is negative, you should not regard yourself as free from infection, the test could be a false negative.

Always remain vigilant to the development of COVID-19 symptoms as you may catch the virus in between tests

If the test is invalid

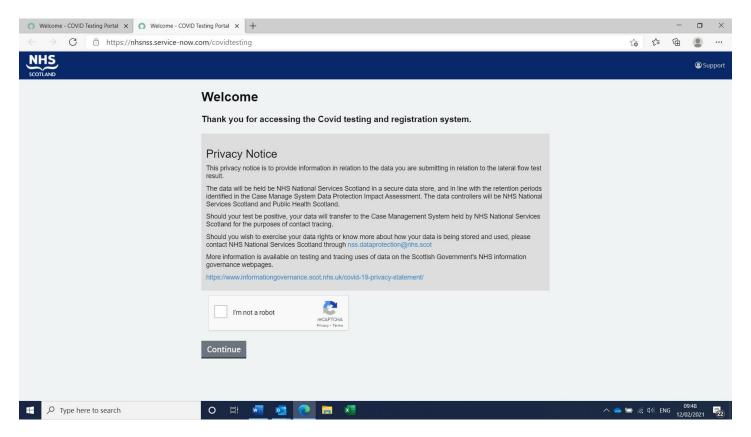
Repeat the test with a new test kit

Version 1 February 2021

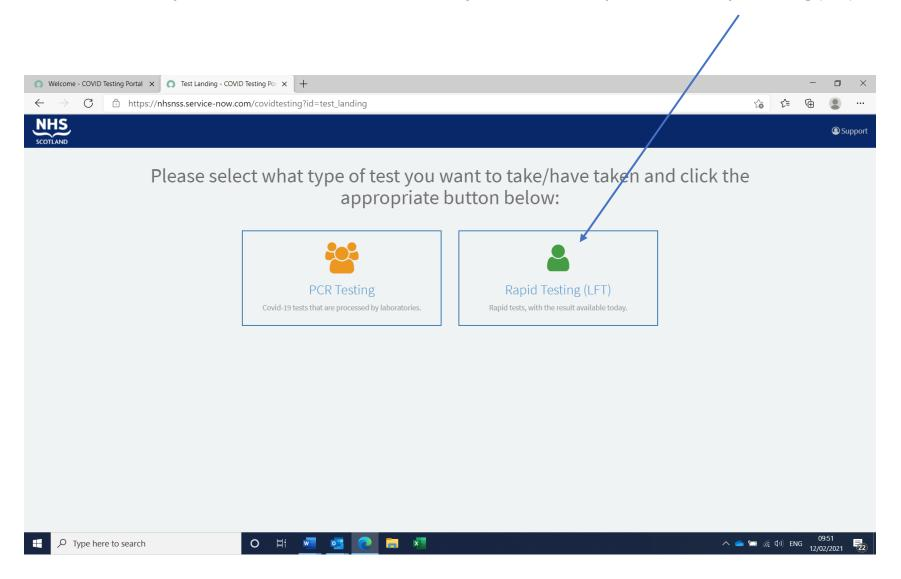
How to report results:

No matter what your rest results are – you must record every time you take a test in the NHS Scotland Covid Testing and Registration System which is accessed at www.covidtestingportal.scot

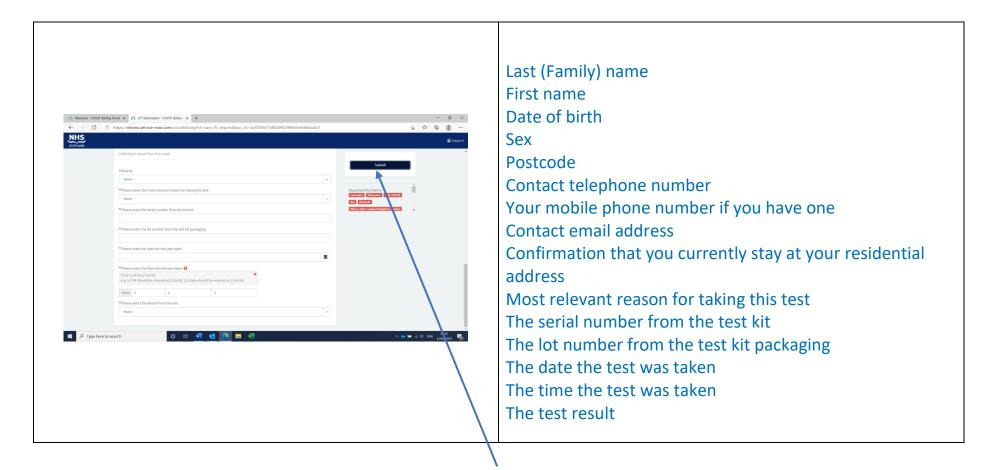
You will be taken to the page below, asked to confirm you are not a robot before pressing the continue tab to access the site:



Once in the site you will be asked to select which test you want to take, please select Rapid Testing (LFT)



You will then be taken to the following page and will be asked for information; please ensure you have this to hand



Once you have uploaded all the information required, please press the submit button

Disposing of your test

If you are carrying out the test in your own home:

- If your test is **negative** dispose of the testing equipment in the domestic waste and wash your hands using warm water and soap.
- If your test result is **positive** you should double bag the test equipment including the test solution and store safely for 72 hours before disposing in the household waste and wash your hands.

If you are carrying out the test in a service based building:

- Carefully dispose of the test device and equipment and then wash your hands using warm water and soap. Do not dispose of in clinical waste (yellow or orange).
- Please see separate detailed guidance regarding disposing of the used tests and other waste and consult your local waste operator for removal arrangements.

Regardless of the test result **do not** dispose of in clinical waste (yellow or orange bags).

Disposal advice may be subject to change based upon future waste disposal guidance.

Clarification of Use – Additional Guidance

The manufacturer's instructions for use (IFU) are included in the box.

These do not need to be followed as sheltered housing staff and wardens, day care service staff and personal assistants will use the test in a slightly different way,

This has been agreed with experts, discussed with the Medicines and Healthcare Regulatory Authority (MHRA) and the manufacturer has been informed.