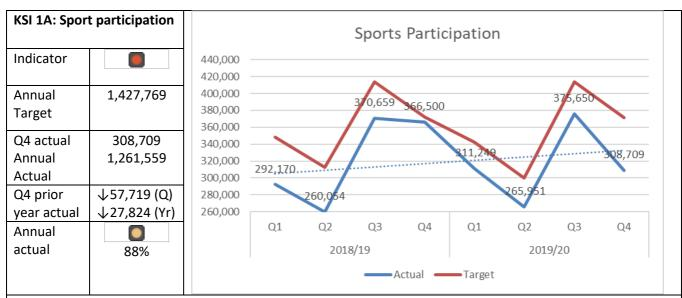
# **Appendix 1: Detail of Performance Indicators and trends**

KSI 1A Sports participation	Ref	Key Strategic Indicator	Quarterly	Trend	Annual Actual
KSI 1A Sports participation  KSI 1B Culture visits  KSI 2 Sport Active Membership (One Club)  KSI 3 Learn 2 Swim Membership  KSI 4 Other sport/active membership  KSI 5 Library Membership  KSI 6 Health Referrals  GROW OUR EARNED INCOME  KSI 8 Earned income as percentage of total turnover  KSI 9 Staff costs as percentage of total income less management fee  DEVELOP PLURAL FUNDING STREAMS  KSI 10 Funding income achieved and as percentage of total turnover  KSI 11 Donations income achieved and as percentage of total turnover  KSI 12 Percentage success rate for external funding applications  BUILD ON OUR REPUTATION FOR GREAT CUSTOMER SERVICE  KSI 13 Net Promoter Score  KSI 14 Number of staff trained in World Host (as percentage of front line staff)  KSI 15 Percentage of active members retained each year  CREATE A SUSTAINABLE CHARITY  KSI 16 KSI 11: Communicating our charitable objectives  NURTURE OUR STAFF TO BE PROUD OF WHAT THEY DO  KSI 20 Volunteer numbers  KSI 21 Energy consumption by square meter (KW/sqm)  KSI 21 Energy consumption by square meter (KW/sqm)  KSI 22 Surplus/deficit (Service Provision Agreement)  KSI 23 Cost per attendance – Sport (plus other key ratios)  KSI 24 Cost per attendance – Library (plus other key ratios)	FXPAND LEVELS OF PARTICIPATION  FXPAND LEVELS OF PARTICIPATION				
KSI 18 Culture visits  KSI 2 Sport Active Membership (One Club)  KSI 3 Learn 2 Swim Membership  KSI 4 Other sport/active membership  KSI 5 Library Membership  KSI 6 Health Referrals  GROW OUR EARNED INCOME  KSI 8 Earned income as percentage of total turnover  KSI 9 Staff costs as percentage of total income less management fee  DEVELOP PLURAL FUNDING STREAMS  KSI 10 Funding income achieved and as percentage of total turnover  KSI 11 Donations income achieved and as percentage of total turnover  KSI 12 Percentage success rate for external funding applications  Annual Not available  BUILD ON OUR REPUTATION FOR GREAT CUSTOMER SERVICE  KSI 13 Net Promoter Score  KSI 14 Number of staff trained in World Host (as percentage of front line staff)  KSI 15 Percentage of active members retained each year  CREATE A SUSTAINABLE CHARITY  KSI 16 KSI 11: Communicating our charitable objectives  NURTURE OUR STAFF TO BE PROUD OF WHAT THEY DO  KSI 20 Volunteer numbers  FINANCIAL  KSI 21 Energy consumption by square meter (KW/sqm)  KSI 22 Surplus/deficit (Service Provision Agreement)  KSI 23 Cost per attendance – Sport (plus other key ratios)  KSI 24 Cost per attendance – Library (plus other key ratios)	KSI 1A				
KSI 3 Learn 2 Swim Membership KSI 4 Other sport/active membership KSI 5 Library Membership KSI 6 Health Referrals GROW OUR EARNED INCOME  KSI 8 Earned income as percentage of total turnover KSI 9 Staff costs as percentage of total income less management fee  DEVELOP PLURAL FUNDING STREAMS  KSI 10 Funding income achieved and as percentage of total turnover KSI 11 Donations income achieved and as percentage of total turnover KSI 12 Percentage success rate for external funding applications Annual BUILD ON OUR REPUTATION FOR GREAT CUSTOMER SERVICE  KSI 13 Net Promoter Score KSI 14 Number of staff trained in World Host (as percentage of front line staff) KSI 15 Percentage of active members retained each year  CREATE A SUSTAINABLE CHARITY  KSI 16 KSI 11: Communicating our charitable objectives NURTURE OUR STAFF TO BE PROUD OF WHAT THEY DO  KSI 18 Staff absence rate KSI 20 Volunteer numbers  FINANCIAL  KSI 21 Energy consumption by square meter (KW/sqm)  KSI 22 Surplus/deficit (Service Provision Agreement) KSI 23 Cost per attendance – Sport (plus other key ratios)  KSI 24 Cost per attendance – Library (plus other key ratios)	KSI 1B			▼	
KSI 3 Learn 2 Swim Membership  KSI 4 Other sport/active membership  KSI 5 Library Membership  KSI 6 Health Referrals  GROW OUR EARNED INCOME  KSI 8 Earned income as percentage of total turnover  KSI 9 Staff costs as percentage of total income less management fee  DEVELOP PLURAL FUNDING STREAMS  KSI 10 Funding income achieved and as percentage of total turnover  KSI 11 Donations income achieved and as percentage of total turnover  KSI 12 Percentage success rate for external funding applications  BUILD ON OUR REPUTATION FOR GREAT CUSTOMER SERVICE  KSI 13 Net Promoter Score  KSI 14 Number of staff trained in World Host (as percentage of front line staff)  KSI 15 Percentage of active members retained each year  CREATE A SUSTAINABLE CHARITY  KSI 16 KSI 11: Communicating our charitable objectives  NURTURE OUR STAFF TO BE PROUD OF WHAT THEY DO  KSI 18 Staff absence rate  KSI 20 Volunteer numbers  FINANCIAL  KSI 21 Energy consumption by square meter (KW/sqm)  KSI 22 Surplus/deficit (Service Provision Agreement)  KSI 23 Cost per attendance – Sport (plus other key ratios)  KSI 24 Cost per attendance – Library (plus other key ratios)	KSI 2	Sport Active Membership (One Club)		<b>A</b>	
KSI 5 Library Membership  KSI 6 Health Referrals  GROW OUR EARNED INCOME  KSI 8 Earned income as percentage of total turnover  DEVELOP PLURAL FUNDING STREAMS  KSI 10 Funding income achieved and as percentage of total turnover  KSI 11 Donations income achieved and as percentage of total turnover  KSI 12 Percentage success rate for external funding applications  BUILD ON OUR REPUTATION FOR GREAT CUSTOMER SERVICE  KSI 13 Net Promoter Score  KSI 14 Number of staff trained in World Host (as percentage of front line staff)  KSI 15 Percentage of active members retained each year  CREATE A SUSTAINABLE CHARITY  KSI 16 KSI11: Communicating our charitable objectives  NURTURE OUR STAFF TO BE PROUD OF WHAT THEY DO  KSI 19 Staff turnover  KSI 20 Volunteer numbers  FINANCIAL  KSI 21A Energy consumption by square meter (KW/sqm)  KSI 22 Surplus/deficit (Service Provision Agreement)  KSI 23 Cost per attendance – Sport (plus other key ratios)  KSI 24 Cost per attendance – Library (plus other key ratios)	KSI 3			<b>A</b>	
KSI 5 Library Membership  KSI 6 Health Referrals  GROW OUR EARNED INCOME  KSI 8 Earned income as percentage of total turnover  DEVELOP PLURAL FUNDING STREAMS  KSI 10 Funding income achieved and as percentage of total turnover  KSI 11 Donations income achieved and as percentage of total turnover  KSI 12 Percentage success rate for external funding applications  BUILD ON OUR REPUTATION FOR GREAT CUSTOMER SERVICE  KSI 13 Net Promoter Score  KSI 14 Number of staff trained in World Host (as percentage of front line staff)  KSI 15 Percentage of active members retained each year  CREATE A SUSTAINABLE CHARITY  KSI 16 KSI11: Communicating our charitable objectives  NURTURE OUR STAFF TO BE PROUD OF WHAT THEY DO  KSI 19 Staff turnover  KSI 20 Volunteer numbers  FINANCIAL  KSI 21A Energy consumption by square meter (KW/sqm)  KSI 22 Surplus/deficit (Service Provision Agreement)  KSI 23 Cost per attendance – Sport (plus other key ratios)  KSI 24 Cost per attendance – Library (plus other key ratios)	KSI 4	Other sport/active membership		<b>•</b>	
KSI 8 Earned income as percentage of total turnover  KSI 9 Staff costs as percentage of total turnover  DEVELOP PLURAL FUNDING STREAMS  KSI 10 Funding income achieved and as percentage of total turnover Annual Annual Auronover  KSI 11 Donations income achieved and as percentage of total turnover Annual Annual Auronover  KSI 12 Percentage success rate for external funding applications Annual Auronover  KSI 13 Net Promoter Score Annual Annual Auronover  KSI 14 Number of staff trained in World Host (as percentage of front line staff)  KSI 15 Percentage of active members retained each year Annual Auronover  CREATE A SUSTAINABLE CHARITY  KSI 16 KSI 11: Communicating our charitable objectives Annual Auronover  NURTURE OUR STAFF TO BE PROUD OF WHAT THEY DO  KSI 19 Staff turnover Annual Not available  FINANCIAL  KSI 20 Volunteer numbers FINANCIAL  KSI 21A Energy consumption by square meter (KW/sqm) Annual Auronover Annual Annua	KSI 5	Library Membership		<b>A</b>	
KSI 8 Earned income as percentage of total turnover  KSI 9 Staff costs as percentage of total income less management fee  DEVELOP PLURAL FUNDING STREAMS  KSI 10 Funding income achieved and as percentage of total turnover Annual Annual turnover  KSI 11 Donations income achieved and as percentage of total turnover Annual Annual turnover  KSI 12 Percentage success rate for external funding applications Annual Not available  BUILD ON OUR REPUTATION FOR GREAT CUSTOMER SERVICE  KSI 13 Net Promoter Score Annual Number of staff trained in World Host (as percentage of front line staff)  KSI 15 Percentage of active members retained each year Annual Number of Staff trained in World Host (as percentage of Front line staff)  KSI 16 KSI 11: Communicating our charitable objectives Annual Staff absence rate  NURTURE OUR STAFF TO BE PROUD OF WHAT THEY DO  KSI 18 Staff absence rate  FINANCIAL  KSI 21A Energy consumption by square meter (KW/sqm) Annual Not available  FINANCIAL  KSI 21B Carbon Management tCO²e Annual Not available  KSI 22 Surplus/deficit (Service Provision Agreement) Annual Not available  KSI 23 Cost per attendance – Sport (plus other key ratios) A Not available	KSI 6			▼	
KSI 9 Staff costs as percentage of total income less management fee  DEVELOP PLURAL FUNDING STREAMS  KSI 10 Funding income achieved and as percentage of total turnover  KSI 11 Donations income achieved and as percentage of total turnover  KSI 12 Percentage success rate for external funding applications  BUILD ON OUR REPUTATION FOR GREAT CUSTOMER SERVICE  KSI 13 Net Promoter Score  KSI 14 Number of staff trained in World Host (as percentage of front line staff)  KSI 15 Percentage of active members retained each year  CREATE A SUSTAINABLE CHARITY  KSI 16 KSI 11: Communicating our charitable objectives  NURTURE OUR STAFF TO BE PROUD OF WHAT THEY DO  KSI 18 Staff absence rate  KSI 19 Staff turnover  KSI 20 Volunteer numbers  FINANCIAL  KSI 21A Energy consumption by square meter (KW/sqm)  KSI 21B Carbon Management tCO²e  FINANCIAL  KSI 22 Surplus/deficit (Service Provision Agreement)  KSI 23 Cost per attendance – Sport (plus other key ratios)  KSI 24 Cost per attendance – Library (plus other key ratios)		GROW OUR EARNED INCOME			
SET   STATE	KSI 8	Earned income as percentage of total turnover		▼	
KSI 10 Funding income achieved and as percentage of total turnover  KSI 11 Donations income achieved and as percentage of total turnover  KSI 12 Percentage success rate for external funding applications  BUILD ON OUR REPUTATION FOR GREAT CUSTOMER SERVICE  KSI 13 Net Promoter Score  KSI 14 Number of staff trained in World Host (as percentage of front line staff)  KSI 15 Percentage of active members retained each year  CREATE A SUSTAINABLE CHARITY  KSI 16 KSI11: Communicating our charitable objectives  NURTURE OUR STAFF TO BE PROUD OF WHAT THEY DO  KSI 18 Staff absence rate  KSI 20 Volunteer numbers  KSI 21 Energy consumption by square meter (KW/sqm)  KSI 21A Energy consumption by square meter (KW/sqm)  KSI 22 Surplus/deficit (Service Provision Agreement)  KSI 23 Cost per attendance – Sport (plus other key ratios)	KSI 9	Staff costs as percentage of total income less management fee		▼	
KSI 11 Donations income achieved and as percentage of total turnover  KSI 12 Percentage success rate for external funding applications  BUILD ON OUR REPUTATION FOR GREAT CUSTOMER SERVICE  KSI 13 Net Promoter Score  KSI 14 Number of staff trained in World Host (as percentage of front line staff)  KSI 15 Percentage of active members retained each year  CREATE A SUSTAINABLE CHARITY  KSI 16 KSI11: Communicating our charitable objectives  NURTURE OUR STAFF TO BE PROUD OF WHAT THEY DO  KSI 18 Staff absence rate  KSI 20 Volunteer numbers  FINANCIAL  KSI 21A Energy consumption by square meter (KW/sqm)  KSI 21B Carbon Management tCO²e  SKSI 22 Surplus/deficit (Service Provision Agreement)  KSI 23 Cost per attendance – Sport (plus other key ratios)		DEVELOP PLURAL FUNDING STREAMS			
turnover  KSI 12 Percentage success rate for external funding applications Annual Not available  BUILD ON OUR REPUTATION FOR GREAT CUSTOMER SERVICE  KSI 13 Net Promoter Score Annual Annual A Interest Staff trained in World Host (as percentage of front line staff)  KSI 14 Number of staff trained in World Host (as percentage of front line staff)  KSI 15 Percentage of active members retained each year Annual A Interest Staff absence rate SustainAble CHARITY  KSI 16 KSI11: Communicating our charitable objectives Annual Staff absence rate Annual Annual Not available Staff turnover Annual Not available Energy consumption by square meter (KW/sqm) Annual Not available Carbon Management tCO²e Annual Not available Staff active Provision Agreement) Not available Staff active Provision Agreement) Not available Carbon Management tCO²e Annual Not available Carbon Management tCO²e Annual Not available Staff active Provision Agreement) Annual Not available Carbon Management tCO²e Annual Not available Carbon Management tCO²e Annual Not available Staff active Provision Agreement) Annual Not available Carbon Management tCO²e Annual Not available Carbon Management C	KSI 10	Funding income achieved and as percentage of total turnover	Annual	▼	N/A
BUILD ON OUR REPUTATION FOR GREAT CUSTOMER SERVICE  KSI 13 Net Promoter Score  KSI 14 Number of staff trained in World Host (as percentage of front line staff)  KSI 15 Percentage of active members retained each year  CREATE A SUSTAINABLE CHARITY  KSI 16 KSI 11: Communicating our charitable objectives  NURTURE OUR STAFF TO BE PROUD OF WHAT THEY DO  KSI 18 Staff absence rate  KSI 19 Staff turnover  KSI 20 Volunteer numbers  FINANCIAL  KSI 21A Energy consumption by square meter (KW/sqm)  KSI 21A Energy consumption by square meter (KW/sqm)  KSI 22 Surplus/deficit (Service Provision Agreement)  KSI 23 Cost per attendance – Sport (plus other key ratios)	KSI 11		Annual	•	
BUILD ON OUR REPUTATION FOR GREAT CUSTOMER SERVICE  KSI 13 Net Promoter Score  KSI 14 Number of staff trained in World Host (as percentage of front line staff)  KSI 15 Percentage of active members retained each year  CREATE A SUSTAINABLE CHARITY  KSI 16 KSI11: Communicating our charitable objectives  NURTURE OUR STAFF TO BE PROUD OF WHAT THEY DO  KSI 18 Staff absence rate  KSI 19 Staff turnover  KSI 20 Volunteer numbers  FINANCIAL  KSI 21A Energy consumption by square meter (KW/sqm)  KSI 21B Carbon Management tCO²e  Annual  Not available  KSI 22 Surplus/deficit (Service Provision Agreement)  KSI 23 Cost per attendance – Sport (plus other key ratios)	KSI 12	Percentage success rate for external funding applications	Annual		
KSI 14 Number of staff trained in World Host (as percentage of front line staff)  KSI 15 Percentage of active members retained each year  CREATE A SUSTAINABLE CHARITY  KSI 16 KSI11: Communicating our charitable objectives  NURTURE OUR STAFF TO BE PROUD OF WHAT THEY DO  KSI 18 Staff absence rate  KSI 19 Staff turnover  KSI 20 Volunteer numbers  FINANCIAL  KSI 21A Energy consumption by square meter (KW/sqm)  KSI 21B Carbon Management tCO <sup>2</sup> e  KSI 22 Surplus/deficit (Service Provision Agreement)  KSI 23 Cost per attendance – Sport (plus other key ratios)  KSI 24 Cost per attendance – Library (plus other key ratios)		BUILD ON OUR REPUTATION FOR GREAT CUSTOMER SERV	/ICE		
Iline staff)	KSI 13	Net Promoter Score		<b>A</b>	
CREATE A SUSTAINABLE CHARITY  KSI 16 KSI11: Communicating our charitable objectives  NURTURE OUR STAFF TO BE PROUD OF WHAT THEY DO  KSI 18 Staff absence rate  KSI 19 Staff turnover  KSI 20 Volunteer numbers  FINANCIAL  KSI 21A Energy consumption by square meter (KW/sqm)  KSI 21B Carbon Management tCO²e  KSI 22 Surplus/deficit (Service Provision Agreement)  KSI 23 Cost per attendance – Sport (plus other key ratios)  KSI 24 Cost per attendance – Library (plus other key ratios)	KSI 14		Annual	<b>A</b>	
KSI 16 KSI11: Communicating our charitable objectives  NURTURE OUR STAFF TO BE PROUD OF WHAT THEY DO  KSI 18 Staff absence rate  KSI 19 Staff turnover  Annual  KSI 20 Volunteer numbers  FINANCIAL  KSI 21A Energy consumption by square meter (KW/sqm)  KSI 21B Carbon Management tCO²e  KSI 22 Surplus/deficit (Service Provision Agreement)  KSI 23 Cost per attendance − Sport (plus other key ratios)  KSI 24 Cost per attendance − Library (plus other key ratios)	KSI 15	Percentage of active members retained each year		<b>A</b>	
NURTURE OUR STAFF TO BE PROUD OF WHAT THEY DO  KSI 18 Staff absence rate  KSI 19 Staff turnover  Annual  KSI 20 Volunteer numbers  FINANCIAL  KSI 21A Energy consumption by square meter (KW/sqm)  KSI 21B Carbon Management tCO²e  Annual  Not available  KSI 22 Surplus/deficit (Service Provision Agreement)  KSI 23 Cost per attendance – Sport (plus other key ratios)  KSI 24 Cost per attendance – Library (plus other key ratios)		CREATE A SUSTAINABLE CHARITY			
KSI 18 Staff absence rate  KSI 19 Staff turnover  KSI 20 Volunteer numbers  FINANCIAL  KSI 21A Energy consumption by square meter (KW/sqm)  KSI 21B Carbon Management tCO²e  KSI 22 Surplus/deficit (Service Provision Agreement)  KSI 23 Cost per attendance − Sport (plus other key ratios)  KSI 24 Cost per attendance − Library (plus other key ratios)	KSI 16	KSI11: Communicating our charitable objectives		<b>A</b>	
KSI 19 Staff turnover  KSI 20 Volunteer numbers  FINANCIAL  KSI 21A Energy consumption by square meter (KW/sqm)  KSI 21B Carbon Management tCO²e  KSI 22 Surplus/deficit (Service Provision Agreement)  KSI 23 Cost per attendance – Sport (plus other key ratios)  KSI 24 Cost per attendance – Library (plus other key ratios)			)		
KSI 20 Volunteer numbers  FINANCIAL  KSI 21A Energy consumption by square meter (KW/sqm)  KSI 21B Carbon Management tCO²e  KSI 22 Surplus/deficit (Service Provision Agreement)  KSI 23 Cost per attendance – Sport (plus other key ratios)  KSI 24 Cost per attendance – Library (plus other key ratios)	KSI 18	Staff absence rate		▼	
TINANCIAL  KSI 21A Energy consumption by square meter (KW/sqm)  KSI 21B Carbon Management tCO²e  KSI 22 Surplus/deficit (Service Provision Agreement)  KSI 23 Cost per attendance − Sport (plus other key ratios)  KSI 24 Cost per attendance − Library (plus other key ratios)	KSI 19	Staff turnover	Annual		
FINANCIAL   KSI 21A Energy consumption by square meter (KW/sqm) ▲ ■   KSI 21B Carbon Management tCO²e Annual Not available   KSI 22 Surplus/deficit (Service Provision Agreement) ▼ ■   KSI 23 Cost per attendance – Sport (plus other key ratios) ■ ▲ ■   KSI 24 Cost per attendance – Library (plus other key ratios) ■ ▲ ■	KSI 20	Volunteer numbers	Annual		
KSI 21A Energy consumption by square meter (KW/sqm)  KSI 21B Carbon Management tCO²e  KSI 22 Surplus/deficit (Service Provision Agreement)  KSI 23 Cost per attendance − Sport (plus other key ratios)  KSI 24 Cost per attendance − Library (plus other key ratios)					available
KSI 21B Carbon Management tCO²e Annual Not available   KSI 22 Surplus/deficit (Service Provision Agreement) ▼ ■   KSI 23 Cost per attendance – Sport (plus other key ratios) ■ ■   KSI 24 Cost per attendance – Library (plus other key ratios) ■ ■	VCI 21 A			I A	
KSI 22   Surplus/deficit (Service Provision Agreement)			)		
KSI 22 Surplus/deficit (Service Provision Agreement)   KSI 23 Cost per attendance − Sport (plus other key ratios)   KSI 24 Cost per attendance − Library (plus other key ratios)	K3I Z1D	Carbon Management too e	Alliudi		
KSI 23 Cost per attendance – Sport (plus other key ratios)  KSI 24 Cost per attendance – Library (plus other key ratios)	KSI 22	Surplus/deficit (Service Provision Agreement)		▼	
KSI 24 Cost per attendance – Library (plus other key ratios)				<b>A</b>	
				<b>A</b>	
NOT 20   COST PET ALLEMANICE - IVIUSEUM (PIUS OTHER REY FALIOS)	KSI 25	Cost per attendance – Museum (plus other key ratios)		<b>A</b>	

Quarterly	
	95% plus of target met
	85-94% of target met
	Significant under achievement

Annual	
	Within 5%
	Within 15%
	Significant underachievement

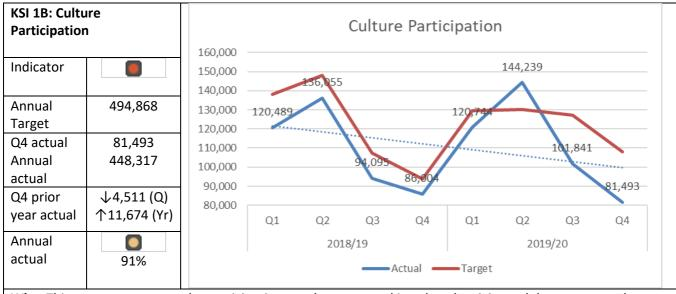
<b>Trend</b> ► Static	▲ Positive	▼ Negative
-----------------------	------------	------------



**Why**: This measure captures the participation numbers engaged in sport and physical activity and demonstrates the reach of the Trust. Participation is not only important to the economic viability of the Trust but it also demonstrates we are contributing to improving health and wellbeing of the Borders population. Quarters 1, 3 and 4 include ASMO (active schools participation data).

#### Performance:

Membership activity for March, calculated at 70% for the month. General transactions for sport down by 50% across the Board in March. ASMO had a poor performance, again impacted by coronavirus. Without the reduction in March participation, it is anticipated that we would have achieved 98% of our target for the year.



**Why**: This measure captures the participation numbers engaged in cultural activity and demonstrates the reach of the Trust. Participation is not only important to the economic viability of the Trust but it also important to improving health and wellbeing of the Borders population. 9 of our 12 museums close in October/ November and re-open in March /April.

## Performance:

Quarter 4 attendance down slightly on prior year. Targets for library and museum and galleries figures not achieved for the year, however, overall attendance increased by 11,674.

Had quarter 4 attendance been as last year we would have achieved 92% of the annual target.



**Why**: This measure captures the number of distinct users who pay for our gym, swim and fitness membership. Payments are through direct debit, a scheme that provides the Trust with a regular, stable source of income and encourages users to become more active more often. Member attendance is included in the participation numbers reported in KSI 1A.

#### Performance:

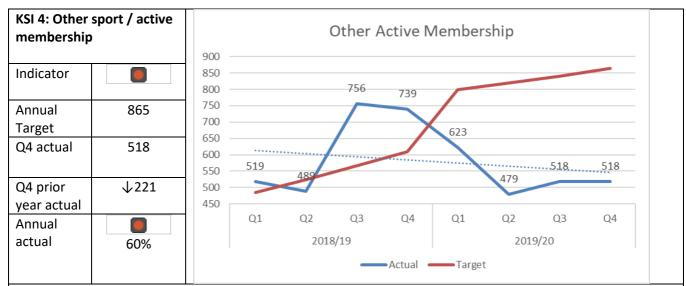
Member subscriptions for February 2020 has been used, as all memberships were suspended in March. Only 24 members short of the target and our highest ever levels.



**Why**: This measure captures the number of distinct users who pay for our swim tuition. Their attendance is included in the participation numbers above. Payments are through direct debit, a scheme that provides the Trust with a regular, stable source of income and encourages children to become more active more often and stay safe around water.

#### Performance:

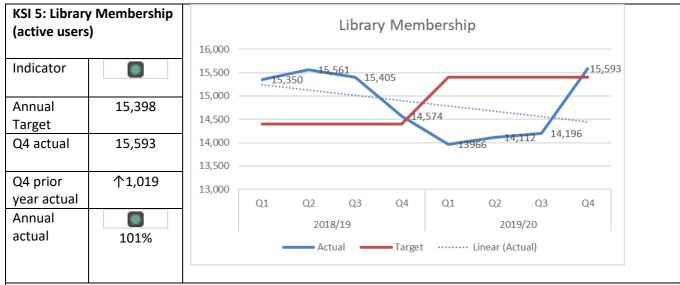
Members for February 2020 has been used, as all memberships were suspended in March. Good to see an increase in membership reflecting the proactive work done to reverse the previously declining trend.



**Why**: This measure captures the number of distinct users who pay for our services. Their attendance is included in the participation numbers above. Payments are through direct debit, a scheme that provides the Trust with a regular, stable source of income and encourages users to become more active or in the case of the advanced player development supports players through a performance pathway.

#### Performance:

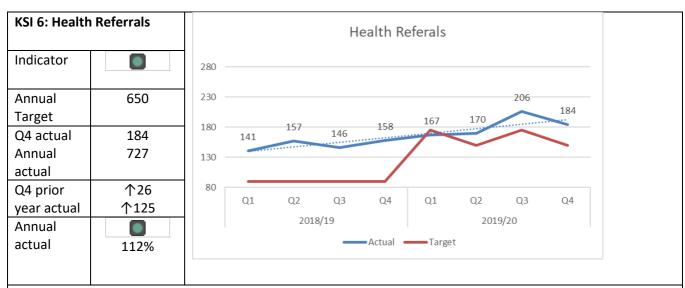
Member subscriptions for February 2020 have been used, as all memberships were suspended in March. The ambitious target for play has been adversely impacted by the additional Government free childcare hours.



**Why**: This measure captures the number of distinct users who user our library service. Their attendance is included in the participation numbers above. With the evolving demands on libraries this a key measure to report the reach of library services.

## Performance:

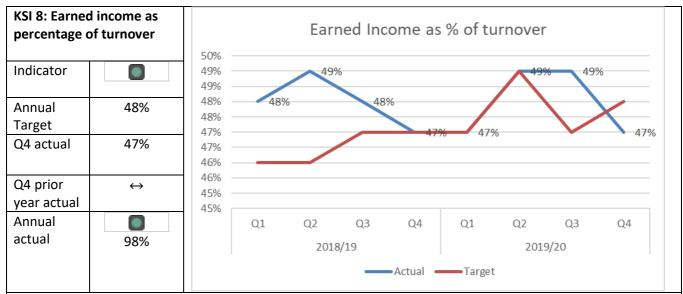
Positive increase in membership allowing us to exceed target in quarter 4, our highest quarterly total over the last 2 years.



**Why**: Early intervention advice and medical referrals are increasingly taking the form of exercise and social prescribing. The number of referral demonstrates our active engagement and ability to influence key partners (NHS) and funders in an area of growing demand.

#### Performance:

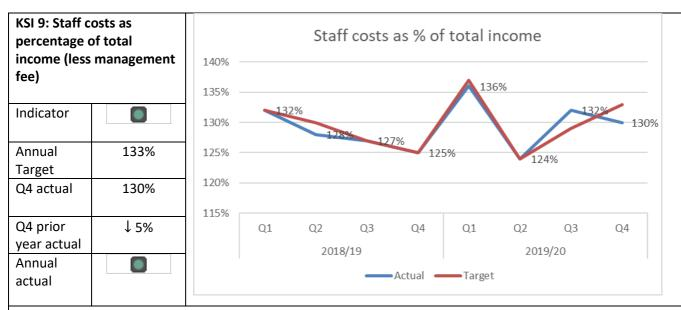
Referral numbers continue to be strong and perform ahead of target.



**Why**: This measure shows our reliance on income we generate rather than grant or management fee. It is important measure to our strategic goal of growing our earned income.

#### Performance:

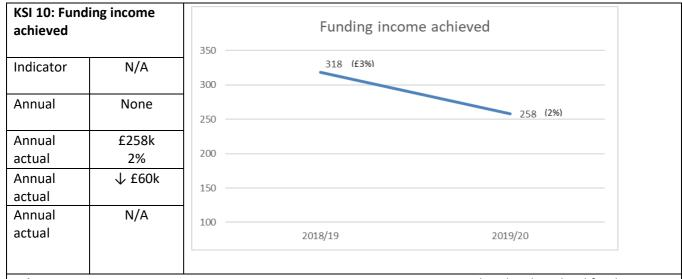
Performance broadly in line with budget, until the impact of Coronavirus in March 2020.



**Why**: This measure shows how we are managing staff costs in relation to our income. Income includes grants, reflecting grant funding often involved staff costs. It is an important measure to demonstrate how we are effectively managing our business.

## Performance:

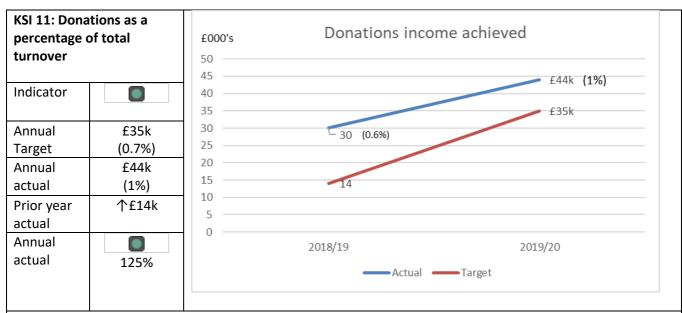
An improved performance in quarter 4 as we continue to drive the management of staff costs.



**Why**: It is an important measure to monitor progress against our strategic goal to develop plural funding streams.

#### Performance:

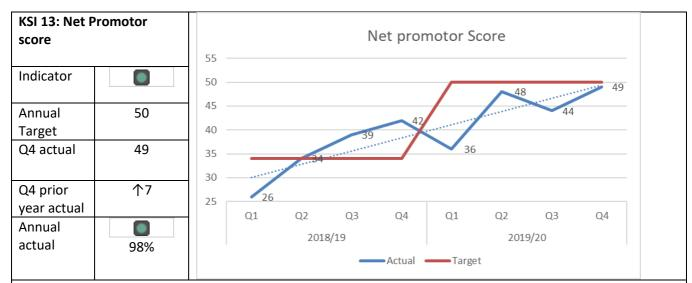
Funding will vary year on year depending on the projects targeted. Our Funding Plan approach to ensure we apply for funding that supports delivery of our objectives, rather than chase a financial target.



Why: It supports our demonstration of our charitable status and a shift in proactive customer engagement.

## Performance:

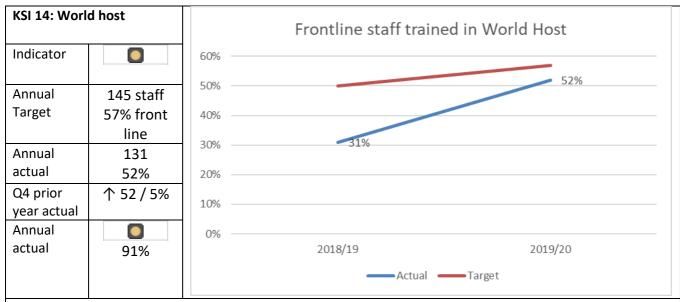
Strong donations performance, particularly in our museums service.



**Why**: NPS is an indicator that measures the willingness of customers to recommend, used as a proxy for gauging customers overall satisfaction. Continual improvement to our level of customer service is core to our service delivery.

#### Performance:

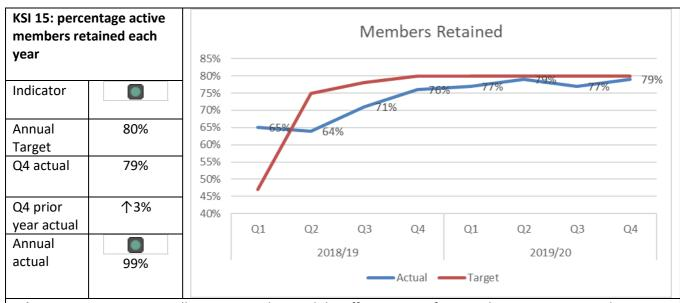
Another strong performance as we fall just short of our ambitious target for the year. Industry average is 36.



**Why**: Good customer service will lead to satisfied customers who will be regular users of facilities and services and advocates of the Trust.

#### Performance:

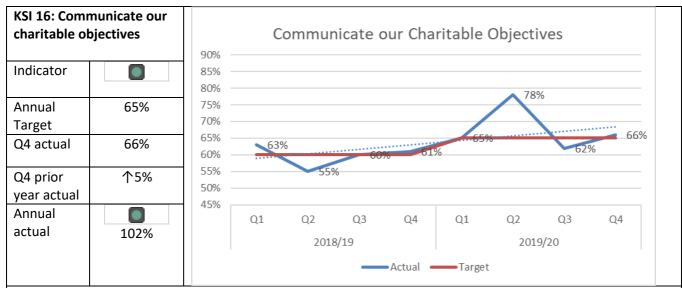
A further 52 staff trained during the year, falling short of the target set.



**Why**: Measuring retention allows us to understand the effectiveness of our marketing attracting and operational teams retaining customers. This measure is crucial to retaining earned income for longer periods.

# Performance:

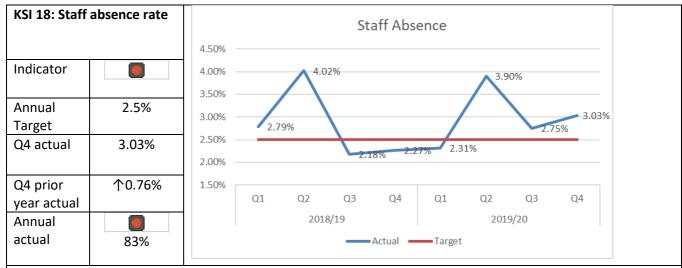
Continued strong performance, figures are based on February membership as all membership was suspended in March 2020.



**Why**: This measure illustrates the success of key messages that Live Borders is a Charity. Our Charitable status is considered a unique part of our proposition and differentiates us from competitors.

## **Performance:**

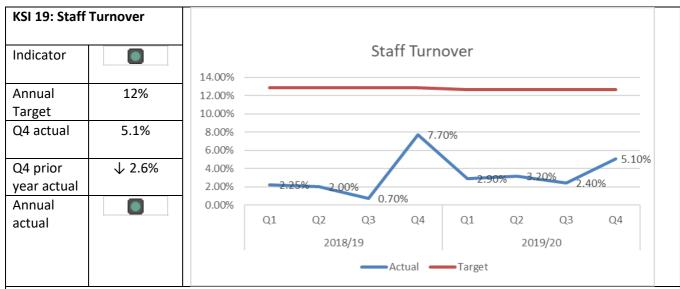
A steady and good performance as we strive to increase our charitable awareness. The new Fundraising post was appointed in February 2020 and will seek to further increase awareness.



**Why**: This measure allows us to review frequency, types of absence or patterns to help better inform our people management strategies

## Performance:

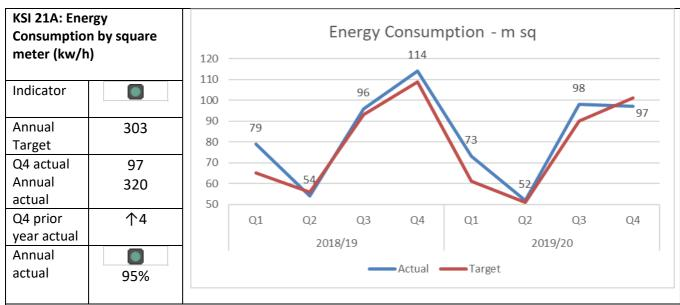
Quarter 4 short term absence was 1.7%, long term 1.4%. We continue to proactive manage absence set against a very challenging target.



**Why**: This measure allows us to review patterns of staff turnover to help better inform our people management strategies.

## Performance:

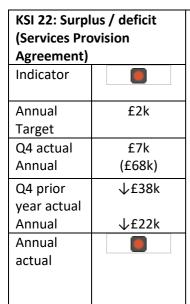
Our staff turnover remains low. Every organisation would like a degree of turnover; reducing turnover allows us to reduce cost. However, a very low turnover can also cause problems. We continue to work hard on our staff engagement approach.

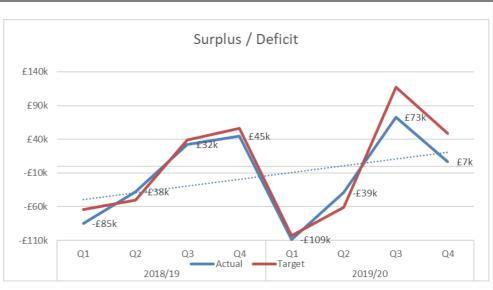


**Why**: Running especially pool facilities, uses a huge amount of energy and will account for significant amount of Trust's expenditure (10%). Taking steps to reduce energy consumption means that the Trust has money to invest elsewhere.

## Performance:

Strong quarter 4 performance, however, facilities were closed from the middle of March. Work continues to drive consumption down.

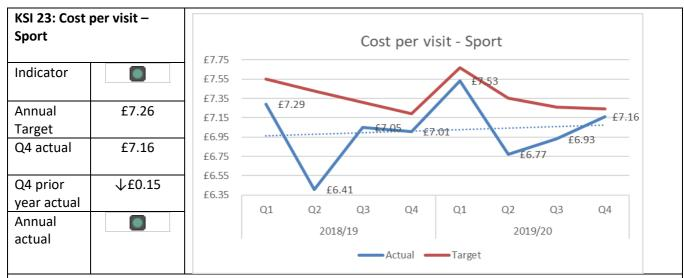




**Why**: This measure shows how we are performing financially against our budget for services provided under the Service Provision Agreement.

# Performance:

Full report in budget monitoring report.

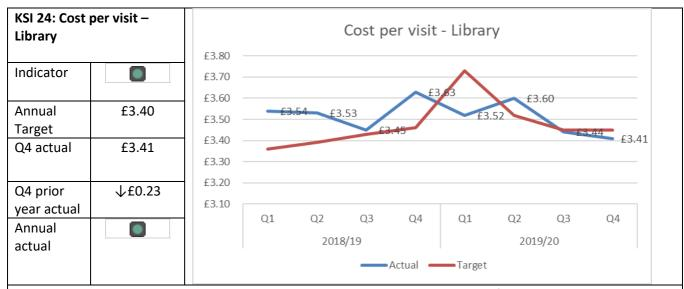


**Why**: Nationally reported comparable indicator and provides year on year trend for analysis and shows how we are managing costs in relation to participant visits. 2019/20 figures below are cumulative year to date.

# **Performance:**

Strong performance under target, especially given the March 2020 trading position.

Quarter 4		SPORT		
2019/20				
		2018/19	2019/20	Growth %
Subsidy/Visit	([-F]+[H]/[A])	£2.88	£3.01	-5
Income/Visit	([B]/[A])	£4.13	£4.15	1
Cost/Visit	([D]/[A])	£7.01	£7.16	-2
Staff Cost/Visit	([C]/[A])	£4.08	£4.42	-8
Visits/000	([A]/[G]))	7.67	7.73	1
Rate of Return	([B]/[D])	60.11	58.84	-2
Admissions				
	Quarter 1	210,233	216,658	3
	Quarter 2	222,058	224,468	1
	Quarter 3	208,087	237,621	14
	Quarter 4	232,734	200,484	-14
Total Admissions	[A]	873,112	879,231	1
Pool Activities		192,547	338,342	76
Other Activities (Non Swim)		680,565	540,889	-21
		873,112	879,231	1
	Swim Borders D	2,891	2,787	-4
	Membership	3,344	3,347	0
Income	[B]	£3,606,005	£3,651,723	1
	Cost of Sales	£199,726	£131,320	
	Staffing [C]	£3,558,793	£3,883,666	
	Expenses	£2,240,907	£2,191,657	
Expenditure	[D]	£5,999,426	£6,206,643	-3
Operating Loss	[E]	(£2,393,421)	(£2,554,920)	-7
Less Other costs		(£118,209)	(£90,972)	23
		,	,	
Surplus/ Deficit	[H]	(£2,511,630)	(£2,645,892)	-5



**Why**: Nationally reported comparable indicator and provides year on year trend for analysis and shows how we are managing costs in relation to participant visits. 2019/20 figures below are cumulative year to date.

# **Performance:**

Good performance with staffing and overheads costs managed.

		Libraries		
		2018/19	2019/20	Growth %
Subsidy/Visit	([-F]+[H]/[A])	£3.46	£3.29	-5
Income/Visit	([B]/[A])	£0.17	£0.12	-28
Cost/Visit	([D]/[A])	£3.63	£3.41	-6
Staff Cost/Visit	([C]/[A])	£2.27	£2.19	-3
Visits/000	([A]/[G]))	2.57	2.59	1
Rate of Return	([B]/[D])	4.71	3.59	-24
Admissions				
	Quarter 1	72,979	72,377	-1
	Quarter 2	75,858	75,964	0
	Quarter 3	68,818	73,753	7
	Quarter 4	74,684	72,049	-4
Total Admissions	[A]	292,339	294,143	1
Income	[B]	£49,950	£35,950	-28
	<b>Cost of Sales</b>			
	Staffing [C]	£664,620	£645,618	-3
	Expenses	£395,787	£356,726	-10
Expenditure	[D]	£1,060,407	£1,002,344	
Operating Loss	[E]	(£1,010,457)	(£966,394)	
Less Other costs				
Add Management Fee	[F]			
Surplus/ Deficit	[H]	(£1,010,457)	(£966,394)	



**Why**: Nationally reported comparable indicator and provides year on year trend for analysis and shows how we are managing costs in relation to participant visits. 2019/20 figures below are cumulative year to date.

# **Performance:**

Increased costs and income as a result of the opening of the Jim Clark Motorsport Museum.

		MUSEUMS		
		MOGEOMIC		
		2018/19	2019/20	Growth %
Subsidy/Visit	([-F]+[H]/[A])	£4.87	£4.39	-10
Income/Visit	([B]/[A])	£1.80	£2.73	52
Cost/Visit	([D]/[A])	£6.67	£7.12	7
Staff Cost/Visit	([C]/[A])	£4.46	£4.80	8
Visits/000	([A]/[G]))	1.12	1.20	7
Rate of Return	([B]/[D])	26.93	38.40	43
Admissions				
	Quarter 1	43,514	43,808	1
	Quarter 2	55,932	63,903	14
	Quarter 3	20,263	22,718	12
	Quarter 4	7,363	5,934	-19
Total Admissions	[A]	127,072	136,363	7
Income	[B]	£228,148	£372,673	63
	Cost of Sales	£11,935	£48,689	
	Staffing [C]	£566,831	£654,221	15
	Expenses	£268,437	£267,718	0
Expenditure	[D]	£847,203	£970,628	
Operating Loss	[E]	(£619,055)	(£597,955)	
Less Other costs				
Add Management Fee	[F]			
Surplus/ Deficit	[H]	(£619,055)	(£597,955)	

## EVERYONE LIVING IN, WORKING IN AND VISITING THE BORDERS WILL BE HEALTHIER HAPPIER, STRONGER

# Expand levels of Participation and build on our reputation for great customer service



Libraries are not just about books, nor are they a place of silence. They play an important part in the community, working with the young to the old, delivering a service from cradle to grave. Over the last year Hawick library has hosted a reminiscence group in association with the joint health improvement team. Some 10 to 15 members with varying levels of dementia, are accompanied by volunteers on monthly visits to the library for recollection sessions. Initially museums reminiscence boxes were used to resource the sessions, then the library staff made their own materials using yesteryear photos which were passed round the group, prompting memories and conversations. Library staff then heard about a project called Playlist for Life, which piqued their interest. An attendee attended a training session, then created a playlist of old Christmas songs, at the Christmas session over a cuppa and mince pies the group played a game of match the band photo to the song.

This is part of our work to make communities healthier, happier and stronger, working with other agencies to deliver a valuable service to enhance the lives of a group of dementia sufferers, the outcome is the bringing together of the group, carers and volunteers and the happiness the sessions generate. Hawick has been part of a @Playlist for Life' pilot and will work with them to develop some library specific resources.

# Healthier, Happier, Stronger: The lockdown

At the close of play on Friday 20 March Live Borders sadly closed its doors to the public in line with Government Guidelines.

Memberships were suspended, although we are heartened that some members have elected to continue paying their direct debits.

In the following weeks, we have contributed to our communities in various ways in response to the coronavirus crisis. A great example of this is our support of the Educational Hubs across the region. Many of our colleagues have provided invaluable support to these Hubs providing a haven for the children of essential workers and to vulnerable children. Some of our staff have been supporting SB Cares, both Care Homes and Care in the Community. The feedback from all staff engaged in these new activities has been extremely positive.



# Expand levels of participation through Health Referral Programme

This case study looks at the social impact of Live Borders physical activity programmes for those adults diagnosed with long term health conditions and who would otherwise be unlikely to engage in mainstream forms of physical activity. It measures Live Borders' strategic vision to make people and communities healthier, happier, and stronger. As part of Live Borders commitment to increasing participation for all and to address physical inactivity amongst some of societies hardest to reach groups, an exercise referral programme and pay as you go programme of activities is available to those referred by a health professional. Over the last 3 years, a wide and varied programme of activity has grown to include a varied range of tailored sessions from Active ageing to Weight management programmes. The health development programme provides gentler, lower impact activity and allows participants to progress at a rate that allows them to feel comfortable. Most classes have some element of behavioural change theory within them to ensure that physical activity habits become lifelong. Social interaction following classes is an additional benefit offered with refreshments providing a great way of reducing social isolation for participants.

"the programme offered me the chance to get invaluable support to get me started but also to keep going. It's not just about the physical activity but about having the confidence to do other things that I wouldn't have engaged with previously"

" If you are diabetic, inactive, and in need if motivation and encouragement then I recommend this class to you. I am grateful I was given the opportunity to join"

"The whole thing has been great, I feel physically and mentally better than I have for a long time. Thoroughly enjoying the twice weekly sessions, especially the social side of it which to me is as important as any physical benefits"



# Health Referral Programme:

- General health conditions
- Dialysis classes
- Diabetes classes
- Weight management programmes
- Active ageing classes
- Steadi (Falls prevention) classes
- Gentle Movement
- Macmillan Move More classes
- Multiple Sclerosis activity sessions

EXPERIENCE PARTICIPATION COLLABORATION EXPERIENCE PARTICIPATION COLLABORATION