OUR PLAN for 2018-2023 and your part in it HIGHLIGHTS DURING 2018-19 APRIL 2018 to MARCH 2019





FIT FOR 2024 LAUNCHES

Scottish Borders Council has

shape to meet future challenges.

launched a large scale programme of

transformation to ensure it is in the best

The 'Fit for 2024' programme is aimed

at making the Council more adaptable,

efficient and effective, and will see

a series of projects and initiatives

2018 ANNUAL PARTICIPATION MEASURE

The latest Annual Participation Measure has revealed that 92.8% of 16-19 year olds in the Scottish Borders are participating in education, training or employment. This compares to a national figure of 91.8%.

Skills Development Scotland (SDS) has worked with the Scottish Government to develop the Participation Measure. The purpose of the Participation Measure is to identify what young people 16-19 are doing, to inform policy, planning and service delivery and determine the impact of the Scottish Government's Opportunities for All commitment. The Participation Measure covers all those aged 16 to 19, not just the school leavers.

SCOTTISH BORDERS 2018 | 4,685 | 16-19 YEAR OLDS

92.8% (SCOT 91.8%) participating in education, training or employment	2.2% (SCOT 3.4%) were not participating	5.0% (SCOT 4.7%) with an unconfirmed status				
 72.6% in Education 18.5% in Employment 1.7% in Training & Personal Development 	0.9% Unemployed Seeking 1.3% Unemployed Not Seeking					

SCOTTISH BORDERS 2017

92.5% participating	3.0% not participating	4.5% unconfirmed				



INSPIRE LEARNING PROGRAMME

In February 2019, Scottish Borders Council announced an investment of £16million over a ten year period in a world-class digital learning environment in Scottish Borders schools starting in 2019/20.

The 'Inspire Learning' programme will transform learning and teaching across the Borders for the benefit of all children and young people and teachers. It aims to:

- raise attainment
- support equity and inclusion
- prepare young people for a digital future

The programme is a key part of our Digital Learning Strategy and supports the requirements as set out in the Scottish Government's national strategy for education, which now places Digital Learning as a priority for schools and a core skill across learning.

The programme will be rolled out from 2019/20, and is expected to take around two years to fully implement.



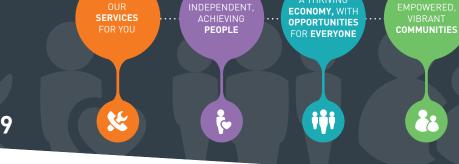
the Council's structure and business processes over the next five years.

You can read more about **FIT FOR 2024** on page 3.

For more on performance visit **www.scotborders.gov.uk/performance** or email **performance@scotborders.gov.uk** Correct at time of publication: 28 May 2019.

OUR PLAN for 2018-2023 and your part in it

HIGHLIGHTS DURING 2018-19 APRIL 2018 to MARCH 2019





THE BORDERLANDS INCLUSIVE GROWTH DEAL

The Borderlands Inclusive Growth Deal Deal is currently being discussed with the UK and Scottish governments by the Borderlands Partnership. It comprises 5 projects & 6 programmes that have the potential to deliver benefits across the Borderlands area. The projects include establishing the feasibility of extending the Borders Railway from Carlisle to Tweedbank; and a Mountain Bike Innovation Centre in the Scottish Borders. The programmes are focused on Energy, Digital Connectivity, Place, Destination, Business Infrastructure and Learning & Skills.

The Borderlands Partnership is a unique collaboration that brings together the five cross-border local authorities -

Carlisle City Council, Cumbria County Council, Dumfries and Galloway Council, Northumberland County Council and Scottish Borders Council.

There has been a positive collective will from both Governments and the Partnership over the past two years in order to get to this stage of the process, with both Governments recently announcing a potential joint funding package of £345M for the Deal. The Borderlands Deal will complement the activities being delivered through the Edinburgh and South East Scotland City Region Deal and the South of Scotland Economic Partnership, and the upcoming establishment of South of Scotland Enterprise.

LOCALITIES BID FUND your money your choice

LOCALITIES BID FUND ROUND 2

Following 90 applications coming in for the second round of the Localities Bid Fund there are now 75 organisations going forward to the public vote in May/June 2019.



To be eligible to vote for a project you must live in the Borders and be aged 16 years and over. Residents will be able to vote online, at a voting event or by post. Each voter will have a mandatory number of votes to cast - the number of mandatory votes determined by the number of projects in the area.

Further details available on www.scotborders.gov.uk/localitiesbidfund

For more on performance visit **www.scotborders.gov.uk/performance** or email **performanceGscotborders.gov.uk** Correct at time of publication: 28 May 2019.



2

CHANGE AND IMPROVEMENT HIGHLIGHTS DURING **2018-19 APRIL 2018** to **MARCH 2019** Programmes & projects that will impact on performance

OUR SERVICES FOR YOU INDEPENDENT, ACHIEVING PEOPLE A THRIVING ECONOMY, WITH OPPORTUNITIES FOR EVERYONE CONOMY, WITH OPPORTUNITIES FOR EVERYONE





FIT FOR 2024

Fit for 2024, the Council's new Transformation Programme was agreed by Council on 28th February this year. Characterised as 'the next generation' of transformation, the programme aims to fundamentally reshape the Council, from our engagement with our citizens and communities to the way we go about our business.

The purpose is to deliver a Council that is adaptable, efficient and effective, and capable of not only meeting the challenges ahead, but of fully optimising outcomes for the citizens and communities for which it is responsible.

The new programme builds on the Council's strong record over the last decade in delivering transformation to support service improvement and achieve significant financial savings.

However, Fit for 2024 recognises that the challenges ahead represent something (in terms of scale and nature) beyond anything the Council has been required to respond to before now.

- **FIT FOR 2024** is built around 7 inter-connected areas of focus:
- a) Service by service review and redesign
- engagement, participation and empowerment
- c] Best use of physical assets – including reducing the Council estate
- d) Investment in well planned and designed Digital Solutions
- e) Development of Workforce Skills, flexibility and working patterns
- f) Optimising partnership resources
- g) Process improvement and productivity

These arrangements are designed to deliver service improvements in a joined-up, permanent and sustainable way. Monitoring will continue to be provided to Executive through regular reporting.

Existing transformation projects and activities are incorporated within the new programme and a selection of highlights from the last year are reported in the following pages.



OLDER PEOPLE'S STRATEGY

In the Borders it is predicted that the population aged over 65 years will increase significantly, whilst at the same time the working-age population will reduce. The aim of the Older People's Strategy is to ensure that, support is in the right place at the right time for our growing, ageing population.

Together with investment in social infrastructure and delivering service reform, the strategy will:

- Enable investment in existing homes.
- Increase the housing options of newly built houses including in the private and social rented sectors and also in specialist residential settings.
- Invest in extra care housing and other types of housing with on-site support.
- Invest in technology enabled care.
- Improve the availability of information and advice, including advice and assistance on moving home.



DISCHARGE FROM HOSPITAL

One focus of the Health & Social Care Partnership is to facilitate timely discharge of patients from an acute hospital setting to home or to a 'homely' setting. To enable this a number of initiatives have been progressed. These include:


- Garden View (Tweedbank): patients aged over 50, and who no longer require acute care, Garden View, where they receive up to two weeks of additional support to enable them return to their own homes.
- **Transitional Care (Galashiels)**: patients no longer requiring acute care can receive up to 6 weeks rehabilitation and reablement support to enable them to retain independence and return home.
- Hospital to Home: is a district Nurse led model of care. It delivers reablement for patients in their own homes, following discharge from hospital.





For more on performance visit **www.scotborders.gov.uk/performance** or email **performanceRscotborders.gov.uk** Correct at time of publication: 28 May 2019.

CHANGE AND IMPROVEMENT HIGHLIGHTS DURING **2018-19 APRIL 2018** to **MARCH 2019** Programmes & projects that will impact on performance



COMMUNITY CAPACITY BUILDING

In 2018/19 the CCB team have undertaken a range of work across Scottish Borders with the aim of actively, fostering and encouraging the development of resilience within communities to allow them to become stronger and more self-reliant through offering the right support at the right time. The focus is on developing activities identified by the local community and then working with them and partner organisations to turn ideas into reality. Some of the highlights of the last year are:

- A meals delivery/befriending service for older adults in Peebles
- Development of an information leaflet in Tweeddale for carers supporting individuals with Dementia
- An event in Duns to celebrate Silver Sunday which celebrates the value and knowledge older adults contribute to their local communities as well as helping to address loneliness and isolation amongst the older population
- Walking netball developed in Peebles
 & Eyemouth
- Tea dances in Duns & Hawick
- Success for Gala Walking Football team set up in 2015 who came second in the Scottish Walking Football league



In addition to the activities delivered in communities, over £100k in funding was secured for organisations either directly set up or supported by the team.

2018/19 also saw the introduction of Community Link Workers to the team. The aim of these roles is to support isolated older adults and also support ongoing transformation work. To date, people who were previously supported by the Ability Centre in Galashiels and Saltgreens Day Centre in Eyemouth have been supported to access alternative community resources. This process will continue over the coming financial year.

External evaluation of Community Capacity Building work so far suggests a social return on investment in the region of £10 for every £1 invested. This reflects the effectiveness of the staff team and the relatively high cost of older peoples' physical and mental ill health.

The external evaluation analysis also identified that the community development approach used by the team delivers better and more sustainable outcomes for individuals and communities.

ENTERPRISE & SKILLS SOUTH OF SCOTLAND ECONOMIC PARTNERSHIP

SOUTH OF SCOTLAND ENTERPRISE AGENCY

In order to prepare for the South of Scotland Enterprise Agency, the Scottish Government has set up the South of Scotland Economic Partnership (SoSEP) as an interim solution to ensure that the South of Scotland benefits from a new approach to economic development as soon as possible.

The South of Scotland Enterprise (SOSE) Bill was introduced in the Scottish Parliament on 24 October 2018 with the aim of ensuring that the new Agency is operational by 1 April 2020, subject to Parliamentary approval. The Bill is being scrutinised by the Rural Economy and Connectivity Committee and during Stage 1 the Committee took evidence from the Council and a range of other stakeholders

Stage 1 concluded with a debate which took place on 26 March 2019, when the Parliament unanimously agreed to the general principles of the South of Scotland Enterprise Bill.

The new Agency is expected to have a transformational impact on the delivery of economic development support in the South of Scotland and Scottish Borders, enabling new investments and new, more effective, partnerships with businesses, communities and the 3rd Sector.



For more on performance visit **www.scotborders.gov.uk/performance** or email **performanceGscotborders.gov.uk** Correct at time of publication: 28 May 2019.





POOL CARS AVAILABLE FOR COMMUNITY USE

An E-Car Community Car Club was launched on 22nd April building on the roll-out of 55 pool cars across the Borders.

Initially, 16 vehicles will be available for hire by members of the community out with normal office hours Mon-Thursday and over the weekend. The scheme aims to maximise the value of the pool car fleet and offset costs by generating income. The 16 cars can be hired from as little as one hour, through to several days at a time on a Pay-As-You-Go basis. The cars are initially available in Hawick(4), Galashiels(4), Peebles(2), Duns(2), Newtown St. Boswells(2), Kelso(1) and Eyemouth(1) with scope to expand if demand justifies. Members of the public can sign-up to become an E-Car Club member at www. ecarclub.co.uk/join and use the code WELCOMESB for free membership and 2 hours of free driving credit. The vehicles are available from £5.50 per hour and £45 per day. Mileage is unlimited and is charged at £0.15 per mile. The E-Car Club is a growing national scheme and members can access cars elsewhere in the UK and, in turn, vehicles will be available to E-Car Club members visiting the Borders.

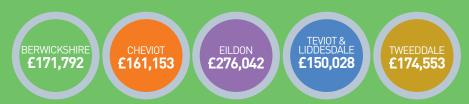
Community Car Club usage and the associated income will be reported to Elected Members in future quarterly Executive Performance reports.



COMMUNITY FUND

Council have agreed to consolidate the existing community grants and funding into a single Scottish Borders Council Community Fund for 2019/20. The total Community Fund available for 2019/20 is £1.166M and is to be devolved to the five Area Partnerships. The allocation of funding for Villages Halls, Local Festivals and grants to Community Councils for 2019/20 will be on the same basis and with the same criteria as in 2018/19.

This will leave each Area Partnership to distribute the remaining funds, with at least the following available budget:



In addition there will be a Borders-wide fund of £35,000 allowing community groups/organisations to apply for projects that benefit the whole of the Scottish Borders.

The Community Fund opened on April 1 for applications, with non-constituted groups able to apply up to £5k; constituted groups able to apply up to £10k and in exceptional cases up to £30k.

Application form and guidance notes available at www.scotborders.gov.uk/communitygrants

For more on performance visit **www.scotborders.gov.uk/performance** or email **performanceGscotborders.gov.uk** Correct at time of publication: 28 May 2019.



CONTEXT

INDICATORS UPDATE OUR SERVICES FOR YOU

OUR SERVICES FOR YOU OUR PERFORMANCE DURING 2018-19 APRIL 2018 to MARCH 2019

Image: Caller HouseHolder Image: Call	ENERGY USE (26 key sites) ELECTRICITY 7,921,217 kilowatt hours or Electricity used at a cost of EO.975m	Planning Applications Killed on Borders Roads# Seriously injured on Borders Roads# Capital Receipts Cumulative ** Properties surplus Properties marketed Properties under offer KEY # 1 quarter lag ** Cumu Context Indicators are indic Council has indirect influence	ators where a	Scottish Bor e figures) or	ders can
termine Local Developments - suseholder during Q2 2018/19 from 6.8 in Q2 17/18 STE RECYCLING # USEHOLD 'OTHER' EATMENT 33% of our household waste juired 'other' treatment, on average	ELECTRICITY 7,921,217 kilowatt hours or Electricity used at a cost of	Roads#Seriously injured on Borders Roads#Capital Receipts Cumulative **Properties surplusProperties marketedProperties under offerKEY # 1 quarter lag ** Cumu Context Indicators are indic Council has indirect influent	65 £1,444.2k 30 (03/19) 5 (03/19) 16 (03/19) utative in year 1 cators where nee (e.g. crime	54 £380.3k 21 (03/18) 7 (03/18) 7 (03/18) Clincreased Scottish Bore e figures) or	↑ ↑ ↓ ↓ ↓ Reduced
termine Local Developments - suseholder during Q2 2018/19 from 6.8 in Q2 17/18 STE RECYCLING # USEHOLD 'OTHER' EATMENT 33% of our household waste juired 'other' treatment, on average	ELECTRICITY 7,921,217 kilowatt hours or Electricity used at a cost of	Borders Roads# Capital Receipts Cumulative ** Properties surplus Properties marketed Properties under offer KEY # 1 quarter lag ** Cumu Context Indicators are indic Council has indirect influen	£1,444.2k 30 (03/19) 5 (03/19) 16 (03/19) utative in year 1 cators where nce (e.g. crimo	£380.3k 21 (03/18) 7 (03/18) 7 (03/18) Concreased Scottish Bore figures) or	↑ ↑ ↓ ↓ ↓ ↓ ↓ ↓ ↓ ↓ ↓ ↓ ↓ ↓ ↓ ↓
ASTE RECYCLING # USEHOLD 'OTHER' EATMENT 33% of our household waste uuired 'other' treatment, on average	ELECTRICITY 7,921,217 kilowatt hours or Electricity used at a cost of	Cumulative ** Properties surplus Properties marketed Properties under offer KEY # 1 quarter lag ** Cumu Context Indicators are indic Council has indirect influen	30 (03/19) 5 (03/19) 16 (03/19) dative in year 1 cators where ace (e.g. crimo	21 (03/18) 7 (03/18) 7 (03/18) Nincreased Scottish Bor e figures) or	↑ ↓ ↑ ↓ Reduced ders can
ASTE RECYCLING # USEHOLD 'OTHER' EATMENT 33% of our household waste uuired 'other' treatment, on average	ELECTRICITY 7,921,217 kilowatt hours or Electricity used at a cost of	Properties marketed Properties under offer KEY # 1 quarter lag ** Cumu Context Indicators are indic Council has indirect influen	(03/19) 5 (03/19) 16 (03/19) atative in year 1 cators where ace (e.g. crimo	(03/18) 7 (03/18) 7 (03/18) Clincreased Scottish Bor e figures) or	↓ ↑ ↓ Reduced ders can
ASTE RECYCLING # USEHOLD 'OTHER' EATMENT 33% of our household waste uuired 'other' treatment, on average	ELECTRICITY 7,921,217 kilowatt hours or Electricity used at a cost of	Properties under offer KEY # 1 quarter lag ** Cumu Context Indicators are indic Council has indirect influen	(03/19) 16 (03/19) ulative in year 1 cators where nce (e.g. crimo	(03/18) 7 (03/18) Increased Scottish Bor e figures) or	↑ Reduced ders can
USEHOLD 'OTHER' EATMENT 33% of our household waste juired 'other' treatment, on average	ELECTRICITY 7,921,217 kilowatt hours or Electricity used at a cost of	KEY # 1 quarter lag ** Cumu Context Indicators are indic Council has indirect influen	(03/19) Ilative in year 1 cators where nce (e.g. crimo	(03/18) Increased Scottish Bor figures) or	Reduced ders can
33% of our household waste uired 'other' treatment, on average	or Electricity used at a cost of	Context Indicators are indic Council has indirect influen	ators where a	Scottish Bor e figures) or	rders can
		include the context within v (e.g. employment rate)	which the cou	ncıl ıs opera	iting
wn from 0.35% in 2017	Down from 8,395,393 Kwh in 2017/18 Up from £0.920m in 2017/18				
STE RECYCLING # MMUNITY RECYCLING NTRES	ENERGY USE (26 key sites) GAS				
7.95% of waste was cycled at SBC Community Recycling ntres , on average, over the last 12 onths	11,744,734 kilowatt hours or Gas used at a cost of £0.313m				
	Down from 12,671,961 Kwh in 2017/18				
wn from 58.54% in 2017	Up from £0.300m in 2017/18			ETAIS	cottisl
N N N	TRES Grant and the second seco	vn from 0.35% in 2017 Up from £0.920m in 2017/18 STE RECYCLING # STE RECYCLING IMUNITY RECYCLING Step 1 TRES 11,744,734 kilowatt 7.955% of waste was 11,744,734 kilowatt scled at SBC Community Recycling Step 2 tres, on average, over the last 12 Down from 12,671,961 Kwh in 2017/18 vn from 58.54% in 2017 Down from 12,671,961 Kwh in 2017/18 ers.gov.uk/performance or email performance@scotborders.gov.uk	Am from 0.35% in 2017Down from 8,395,393 Kwh in 2017/18 Up from £0.920m in 2017/18STE RECYCLING # IMUNITY RECYCLING TRESStere Community Second Community Recycling tres, on average, over the last 12 thsENERGY USE [26 key sites] GASA. 955% of waste was Cted at SBC Community Recycling tres, on average, over the last 12 thsENERGY USE [26 key sites] GASMartom 58.54% in 2017Down from 12,671,961 Kwh in 2017/18 Up from £0.300m in 2017/18	wn from 0.35% in 2017 STE RECYCLING # IMUNITY RECYCLING IMUNITY RECYCLING </td <td>Import from 0.35% in 2017 STE RECYCLING # IMUNITY RECYCLING IMUNITY RECYCLI</td>	Import from 0.35% in 2017 STE RECYCLING # IMUNITY RECYCLING IMUNITY RECYCLI



CONTEXT

INDICATORS UPDATE OUR SERVICES FOR YOU

OUR SERVICES FOR YOU OUR PERFORMANCE DURING 2018-19 APRIL 2018 to MARCH 2019

WELFARE BENEFITS	HOUSING BENEFIT -	HOUSING BENEFIT –	INDICATOR	2018/19	2017/18	CHANGE
1,329 people contacted us for	NEW CLAIMS	CHANGE EVENTS	Face to Face Interactions (CRM) by Customer Services	58,507	62,432	Ţ
Welfare Benefits advice receiving over £4.537m in additional benefits	to process New Claims	6.51 days – average time to process Change Events	Total logged customer contact with SBC	162,223	169,326	Ļ
			Complaints Closed	699	691	↑
			FOIs requests received	1,418	1,279	Ŷ
No direct comparison in 17/18	Down from 29.11 days in 17/18	Down from 7.06 days in 17/18	Facebook Engagements	259,606	368,236	\downarrow
CUSTOMER CALLS	COUNCIL TAX	FREEDOM OF INFORMATION REQUESTS (FOI)	Twitter Engagements KEY # 1 quarter lag ** Cumul	33,171 lative in year	120,805 ↑ Increased	↓ ↓ Reduced
94,086 phone interactions were logged by our Contact Centres	96.84% of Council Tax due was collected	85.8% of FOI requests were completed on time	Context Indicators are indic Council has indirect influen include the context within w (e.g. employment rate)	ce (e.g. crim	ne figures) o	rcan
Down from 100,491 in 17/18	Up from 96.81% in 17/18	Down from 93.3% in 17/18				
CUSTOMER COMPLAINTS STAGE ONE	CUSTOMER COMPLAINTS STAGE TWO	CUSTOMER COMPLAINTS ESCALATED COMPLAINTS				
Our average response times for complaints was 4.69 days at stage one	Our average response times for complaints was 18.4 days at stage two	Our average response times for escalated complaints was 14,67 days				
Up from 4.0 days in 17/18	Up from 17.7 days in 17/18	Down from 18.0days in 17/18				
We closed 85_3% of complaints at stage one within 5 working days	We closed 73.2% of complaints at stage two within 20 working days	We closed 78.8% of escalated complaints within 20 working days				
Down from 86.4% in 17/18	Up from 67.4% in 17/18	Up from 53.8% in 17/18			ETA S	Scottish
or more on performance visit www.sco orrect at time of publication: 28 May 20	otborders.gov.uk/performance or emai 019. # Performance	l performanceldscotborders.gov.uk indicators with a quarter lag in data.	-			Borders



CONTEXT

INDICATORS UPDATE INDEPENDENT, ACHIEVING PEOPLE

INDEPENDENT, ACHIEVING PEOPLE OUR PERFORMANCE DURING 2018-19 APRIL 2018 to MARCH 2019

SCHOOL ATTENDANCE	SCHOOL EXCLUSIONS	LOOKED AFTER CHILDREN	INDICATOR	2018/19	2017/18	CHANGE
PRIMARY SCHOOLS	PRIMARY SCHOOLS	AGED 12+	Schools/Nurseries inspections	15	1	↑
95.3% of pupils attended their primary school school (avg. of mthly	29 exclusions from primary school	70% of looked after children (aged 12+) in a community family	Looked After Children	202 (03/19)	224 (03/18)	\downarrow
attendance)		based placement (end of Mar-19)	Inter-agency Referral Discussions - child	590	559	ſ
			Child Protection Register	46 (03/19)	42 (03/18)	Ŷ
Down from 95.4% in 17/18	Down from 49 in 17/18	Down from 71% at end of 17/18	New Modern Apprentices employed this year	33	n/a	n/a
SCHOOL ATTENDANCE SECONDARY SCHOOLS	SCHOOL EXCLUSIONS SECONDARY SCHOOLS	LOOKED AFTER CHILDREN ALL AGES	Modern Apprentices securing employment with SBC after MA	11	n/a	n/a
91.2% of pupils attended	236 exclusions from secondary	84% of looked after children (all	Number of Current Modern Apprentices	34 (03/19)	30 (03/18)	1
their secondary school (avg. of mthly attendance)	school	ages) in a community family based placement (end of Mar-19)	KEY # 1 quarter lag ** Cumul	ative in year	↑ Increased	↓ Reduced
			Context Indicators are indica Council has indirect influent include the context within w (e.g. employment rate)	ce (e.g. crin	ne figures) c	or can
Up from 91.1% in 17/18	Up from 166 in 17/18	In line with 84% at end of 17/18	(e.g. employment rate)			
SCHOOL ATTENDANCE OVERALL	SCHOOL EXCLUSIONS OVERALL	2018 PARTICIPATION MEASURE				
93,2% of pupils attended school overall (avg. of mthly attendance)	265 exclusions from primary and secondary schools	92,8% of 16-19 year olds participated in education, training or employment				
Down from 93.3% in 17/18	Up from 215 in 17/18	Up from 92.5% in 2017				Scottis
For more on performance visit www.sc Correct at time of publication: 28 May 21	otborders.gov.uk/performance or emai 019. # Performance	l performanceldscotborders.gov.uk indicators with a quarter lag in data.			Au	Border COUNCI



INDEPENDENT, ACHIEVING PEOPLE OUR PERFORMANCE DURING 2018-19 APRIL 2018 to MARCH 2019

SOCIAL CARE	MEDIATION SERVICE		INDICATOR
CARE AT HOME	93_3% of cases showing		Adult self-direct per 1,000 pop
78% of adults (aged 65yrs+) received care at home compared	agreement or improvement after mediation (end Mar-19)		Adult protection Concerns
to a care home/residential setting (end Mar-19)			Adult protection Investigations
		600	Reported incider domestic abuse
In line with 78% at end of 17/18	Up from 87.7% at end of 17/18		Referrals To Dor Abuse Services
SOCIAL CARE	BED DAYS ASSOCIATED	DELAYED DISCHARGES	ASB Incidents **
SELF DIRECTED SUPPORT	WITH EMERGENCY	FROM HOSPITAL #	ASB Early Interv
	ADMISSIONS #		Monitored for AS
85.2% of adults are using the	• /•		Referrals to med
Self Directed Support approach (end Mar-19)	868 bed days associated with emergency admissions, aged 75+	227 bed days associated with delayed discharges in residents	Group 1-5 record crimes and offer
	(rate per 1000 population) (Q3 2018/19)	aged 75+ (rate per 1000 population) (Q3 2018/19)	KEY # 1 quarter l Reduced
			Context Indicato
Up from 77.6% in 17/18			Council has indi
			include the cont

SOCIAL CARE

NEW SERVICE USERS

93% of **new service users** received a service **within 6 weeks of assessment** (end Mar-19)

In line with 93% at end of 17/18



For more on performance visit **www.scotborders.gov.uk/performance** or email **performance**(**dscotborders.gov.uk**) Correct at time of publication: 28 May 2019. # Performance indicators with a quarter lag in data.

CONTEXT INDICATORS UPDATE INDEPENDENT, ACHIEVING PEOPLE

INDICATOR	2018/19	2017/18	CHANGE
Adult self-directed care per 1,000 pop	17.78 (03/19)	19.15 (03/18)	\downarrow
Adult protection - Concerns	338	277	ſ
Adult protection - Investigations	176	131	ſ
Reported incidents of domestic abuse **	1,005	1,080	\downarrow
Referrals To Domestic Abuse Services **	762	756	↑
ASB Incidents **	15,515	15,362	\uparrow
ASB Early Interventions *	899	806	↑
Monitored for ASB **	1,561	1,688	\downarrow
Referrals to mediation **	123	153	\downarrow
Group 1-5 recorded crimes and offences **	3,704	3,404	ſ

KEY # 1 quarter lag ** Cumulative in year ↑ Increased ↓ Reduced

Context Indicators are indicators where Scottish Borders Council has indirect influence (e.g. crime figures) or can include the context within which the council is operating (e.g. employment rate)



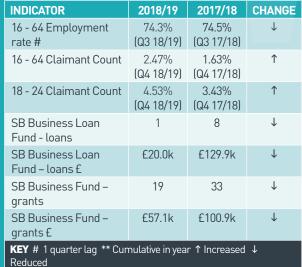


A THRIVING ECONOMY, WITH OPPORTUNITIES FOR EVERYONE

OUR PERFORMANCE DURING 2018-19 APRIL 2018 to MARCH 2019

BUSINESS GATEWAY NEW BUSINESSES 218 new businesses were created with our help	INVOICES PAID 84% of invoices, on average were paid within 30 days	TOP CAPITAL PROJECTS Of the top major projects ongoing across the council (end Mar-19) 18 are on target	INDICATOR 16 - 64 Emp rate # 16 - 64 Clair 18 - 24 Clair SB Busines
Down from 224 in 17/18	Up from 78% in 17/18	In line with18 in 17/18	Fund - loan
BUSINESS GATEWAY BUSINESSES SUPPORTED	OCCUPANCY RATES	1 is slightly behind target	SB Busines Fund – loan SB Busines grants
1,497 businesses were supported	commercial properties owned by the council were occupied	Down from 3 in 17/18	SB Busines grants £
Supporteu	(end Mar-19)	O are not on target	KEY # 1 qual Reduced
Up from 1,324 in 17/18	Down from 88.8% at end of 17/18	In line with 0 in 17/18	Context Indi Council has
AFFORDABLE HOMES 191 additional homes were provided last year that were affordable to people in the Borders, based on our wages?			include the o

CONTEXT INDICATORS UPDATE A THRIVING ECONOMY, WITH OPPORTUNITIES FOR EVERYONE



Context Indicators are indicators where Scottish Borders Council has indirect influence (e.g. crime figures) or can include the context within which the council is operating (e.g. employment rate)



Up from 145 in 17/18

For more on performance visit **www.scotborders.gov.uk/performance** or email **performance**(**dscotborders.gov.uk**) Correct at time of publication: 28 May 2019. # Performance indicators with a quarter lag in data.



EMPOWERED VIBRANT COMMUNITIES OUR PERFORMANCE DURING 2018-19 APRIL 2018 to MARCH 2019

ASSET TRANSFER REQUESTS

O asset transfer requests were

3 asset transfer requests were

O asset transfer requests were

Down from 4 in 17/18

Up from 0 in 17/18

Down from 1 in 17/18

COMMUNITY RESILIENCE

5,266 people were registered for SB Alert

SBALERT REGISTRATIONS

Received

Agreed

Refused

SCOTTISH BORDERS COUNCIL COMMUNITY ACTION TEAM (WITH POLICE SCOTLAND)

hours of High Visibility

hours of mobile patrols

parking tickets issued

person Drug searches

premises Drug searches

Road Traffic Fixed Penalties

(35% positive) and

(80% positive)

static road checks

S safer B communities partnership

101

23

335

foot patrols

588.5

884

217

65

CONTEXT INDICATORS UPDATE EMPOWERED VIBRANT COMMUNITIES

COMMUNITY PARTICIPATION	INDICATOR	2018/19	2017/18	CHANGE		
	Active community resilience plans	47 (03/19)	42 (03/18)	↑		
• participation requests were Received	Progressing community resilience plans	6 (03/19)	12 (03/18)	\downarrow		
Up from 1 in 17/18	Community Grant – grants	38	35	Ŷ		
3 participation requests were	Community Grant – grants £	£140.9k	£104.8k	Ŷ		
Agreed	Community Grant – total project cost £	£452.2k	£405.8k	1		
Up from 0 in 17/18	Quality of Life Fund – £ $**$	£102.4k	£110.5k	\downarrow		
2 participation requests were Refused	Neighbourhood Small Schemes Fund – £ **	£176.7k	£151.8k	Ŷ		
	Volunteer work with SBC	155 (Q4)	213 (Q4)	\downarrow		
	KEY # 1 quarter lag ** Cumula	ative in year $'$	↑ Increased	↓ Reduced		
Up from 1 in 17/18	Context Indicators are indica	itors where	Scottish Br	orders		
COMMUNITY BENEFIT CLAUSES	Council has indirect influence (e.g. crime figures) or can include the context within which the council is operating					
26 contracts awarded with community benefit clauses	(e.g. employment rate)					
Up from 21 in 17/18						
EMPLOYMENT AND SKILLS OPPORTUNITIES						
25 opportunities delivered as a result of community benefit clauses						
Down from 28 in 17/18				Scottis		

For more on performance visit **www.scotborders.gov.uk/performance** or email **performanceldscotborders.gov.uk** Correct at time of publication: 28 May 2019. # Performance indicators with a quarter lag in data.

Up from 5,163 in 17/18

JI IISH RDERS

