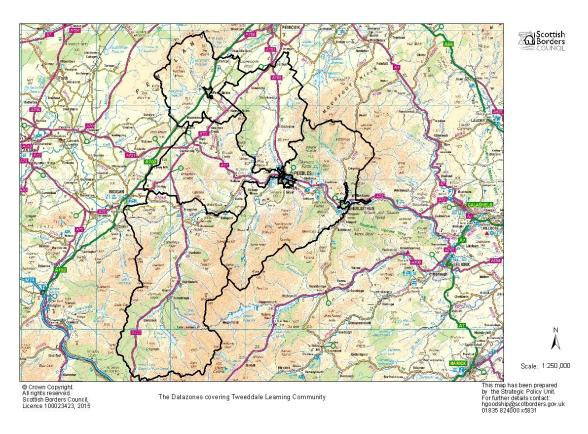
Community Profile for Tweeddale Learning Community

Produced January 2015

For more information contact:
Heidi Goodship,
Research & Information Officer
Chief Executive's Department
Scottish Borders Council
TD6 0SH
Tel 01835 824000 x5831
Email hgoodship@scotborders.gov.uk



Source: Scottish Neighbourhood Statistics, unless otherwise indicated. Figures are the most recent available.

Tweeddale is the Learning Community covered by the Peebles High School feeder schools, including all the schools in Peebles, Innerleithen, Walkerburn, West Linton, Broughton, Newlands and Eddleston and the smaller communities they serve. Demographic data are collected at small community units called Datazones, meaning that the datazone boundaries may differ slightly from the High School Catchment boundary, and that the Learning Community-level demographic information is presented on a "best-fit" basis. However, this represents the most up-to-date and geographically accurate locality data available.

Section 1: Population information
All 2013 except where otherwise stated
Source: NRS SAPE 2013 Mid-Year Estimates

Indicator	Tweeddale	Scottish Borders	Scotland
Total Population	19,192	113,870	5,327,700
Total population	3,585	19029	911,679
Children 0-15			
Total population	11,532	69,139	3,469,159
working-age (16-			
65),			
Total population	4,075	25,702	946,862
pensionable age			
(65+)			
% children	18.3%	16.7%	17.1%
% working-age	60.0%	60.7%	65.1%
% pensionable age	21.8%	22.6%	17.8%

Tweeddale has the highest proportion of children out of the 6 Learning Communities and the second-smallest proportion of pensioners, which may be contrary to expectations but reflects the younger age profiles in communities such as West Linton and around Innerleithen. The proportion of older people is still well above the Scottish average and the proportion of working-age people is well below. This reflects a prevailing trend towards a higher dependency ratio, with an increasing awareness that the National Health Service may struggle to cope with higher numbers of older people combined with fewer economically active people to contribute towards their health and social care.

Scottish Borders already has relatively high proportions of pensioners and lower proportions of working-age people than the Scottish average. This reflects the ageing nature of the Scottish population and of those who move into the Scottish Borders area with a view to enjoying a quality retirement.

The population of the Scottish Borders is continuing to increase in line with the increase in Scotland as a whole and Tweeddale reflects this slight increase. However, the biggest change since 2012 is the proportion of pensionable-aged people, which has increased slightly whilst the proportions of children and working age people have correspondingly declined. This confirms an increasing trend towards an ageing population in Tweeddale, despite the attractiveness of some parts of the Learning Community to increasing numbers of young families.

Section 2: Employment, unemployment and benefits dependency

2.1 Percentage of all Working-age employment in Tweeddale/ Scottish Borders/ Scotland by selected sectors within the Standard Industry Classification (2011 Census)

SIC Sector		Scottish	
	Tweeddale	Borders	Scotland
All people aged 16 to 74 in employment	9,233	54,598	2,516,895
% in Agriculture, forestry and fishing	5.3	8.4	2.0
% in Mining and quarrying	0.4	0.2	1.4
% in Manufacturing	4.6	8.0	7.7
% in Manufacture of food, beverages and			
tobacco	0.5	1.6	1.9
% in Manufacture of textiles, wearing apparel			
and leather and related products	1.2	1.0	0.3
% in Manufacture of wood and paper and			
paper products	0.0	0.2	0.2
% in Manufacture of chemicals and rubber	0.6	1.3	0.9
% in Electricity, gas, steam and air conditioning			
supply	0.2	0.7	0.8
% in Water supply, sewerage, waste			
management and remediation activities	0.7	0.7	0.8
% in Construction	7.3	8.5	8.0
% in Wholesale and retail trade; repair of			
motor vehicles and motorcycles	13.9	14.9	15.0
% in Transport and storage	2.8	3.4	5.0
% in Accommodation and food service			
activities	7.6	5.7	6.3
% in Information and communication	2.6	1.8	2.7
% in Financial and insurance activities	5.6	2.6	4.5
% in Real estate activities	1.5	1.7	1.2
% in Professional, scientific and technical			
activities	7.1	4.7	5.2
% in Administrative and support service			
activities	3.3	3.7	4.3
% in Public administration and defence;			
compulsory social security	5.9	6.0	7.0
% in Education	9.9	7.9	8.4
% in Human health and social work activities	15.5	15.9	15.0
% in Arts, entertainment and recreation; other			
service activities	5.6	5.0	4.8
% in Activities of households as employers;			
undifferentiated goods and services producing			
activities of household for own use	0.1	0.2	0.0

Source: 2011 Census/ Business Register & Employment Survey, 2012

Tweeddale reflects a unique employment pattern with higher proportions of skilled and professional jobs than is typical for Scottish Borders. The Census is residence-based, so the residential and employment profile reflects those who live in the Learning Community and may work outside the area, reflecting the role of the Western Borders as a commuter zone for Edinburgh.

In Scottish Borders as a whole, the biggest employers are in the Health and Social Work sector, which is mostly public-sector, followed by the private sector wholesale and retail trade. Health and Social Work, followed by Wholesale and Retail trade, are still the largest employment sectors in Tweeddale but are slightly below the Scottish Borders average.

The Professional, Scientific and Technical, I.T. and the Finance and Insurance sectors are more typical of the diversity of employment found in the city but these are represented in Tweeddale at rates that are well above the Scottish Borders and Scottish averages. These figures include those who commute to the city as well as professionals who may have retired from the city and who now run small businesses from home.

The economic diversity of Tweeddale includes a higher proportion of artists, musicians, entertainers and craftspeople than the Scottish Borders average, many of whom will also be self-employed and may work from home or from small commercial units.

The community also has a significant accommodation and food services sector, which benefits from the attractions of the Tweed Valley as a tourist destination.

2.2: Benefits Dependency of working-age people by age band

Percentage of the working-age population by age profile and gender claiming "Key benefits" for working-age people (Jobseekers' Allowance, Income Support, Incapacity Benefit, other income-related benefits), 2012 Q4 (November 2012)

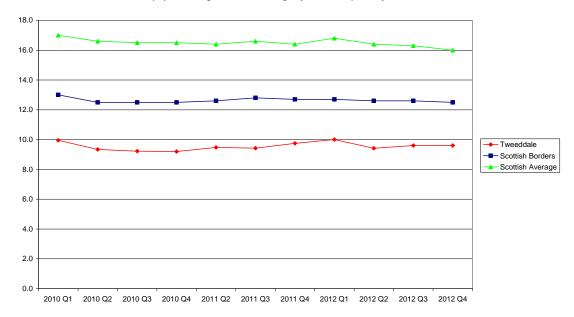
Source: SNS

Indicator		Scottish	Scotland
	Tweeddale	Borders	
% of the working-age population claiming "key"			
benefits	9.6	12.5	16.0
% of the working-age population Aged 16-24			
claiming "key" benefits	9.7	12.2	12.7
% of the working-age population Aged 25-49			
claiming "key" benefits	9.6	12.3	15.4
% of the working-age population Aged 50+			
claiming "key" benefits	10.0	12.8	19.0
% of working-age females claiming "key"			
benefits	9.3	11.5	15.2
% of working-age males claiming "key" benefits	10.0	13.5	16.8

Tweeddale has the lowest rate of dependency on the "key" welfare benefits of any Learning Community in the Scottish Borders, in both genders and most age groups. Many residents in the area are employed in professions with a higher socioeconomic status than the Scottish Borders average which provides a higher standard of living. On average, the working-age population is just over half as likely to claim working-age benefits than the Scottish average.

The only cohort where the gap between Tweeddale and the Scottish Average is relatively narrow is the 16-24 age group, where it is closer to, although still below, the Scottish average. This highlights a possible area of concern regarding young people who may be struggling to get on the career ladder and attain a good standard of living in Tweeddale, which may be hidden by the sparsity of the population and the increased affluence of the area. There is also a gap in welfare benefits dependency between the more affluent parts of the Learning Community and the pockets of above-average levels of Multiple Deprivation that exist in parts of the area. This raises issues of relative inequality and social cohesion in rural communities, where disadvantaged people living in a relatively advantaged area may suffer from more social isolation and hardship than those living in areas where households are economically and socially more equitable.

% of population aged 16-64 claiming key benefits, quarterly, 2010 - 2012



The above chart shows that the rate of benefits dependency has changed very little in Tweeddale and elsewhere during the most recent 3-year time period available. It remains much lower than the Scottish Borders average and considerably lower than the Scottish Average. Again, there will be significant differences in the rates of change and the timelines between the most-deprived and the least-deprived parts of the Learning Community, which can be examined in more detail if required.

2.3: Unemployment

Numbers and percentages of the working-age population claiming Jobseekers Allowance, October 2014 (2014 Q4). This is the nearest we have to an "unemployment rate".

Source: DWP (Nomis, 2014)

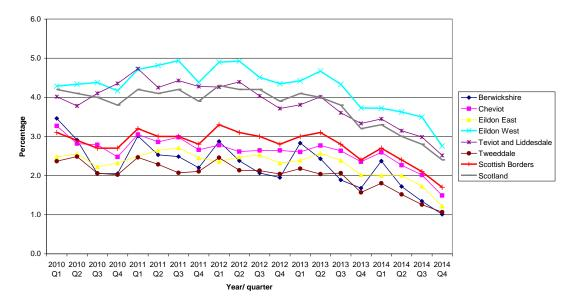
Indicator	Tweeddale	Scottish	Scotland
		Borders	
Total Number of JSA Claimants	123	1,182	82,719
% of population aged 16-64 claiming JSA	1.1%	1.7%	2.4%
% of JSA Claimants Who are Male	71.5%*	67.4%	67.5%
% of JSA Claimants Who are Female	30.9%*	32.6%	32.5%
% of JSA claimants aged 24 and under	12.2%	27.5%	22.3%
% of claimants claiming for over 1 year	20.3%	29.6%	26.6%
% of claimants aged 25+ and claiming for		25.4%	23.7%
over 1 year	16.3 %	25.4%	25.7%

Figures may not add up to 100% due to rounding

The above statistics show that the "unemployment rate" (ie the rate of JSA claiming) is considerably lower in Tweeddale than the Scottish Borders and Scottish averages. This is the case in all age groups and durations of claiming, including the Youth Unemployment figure which is almost half the Scottish Borders average, despite the rate of key benefits dependency being closer to the Scottish Borders average. This indicates that the challenge with youth poverty is not necessarily unemployment but may be associated more with underemployment or low wages.

It should be noted that figures at Learning Community level are built up from small numbers and some of the data may have been suppressed to prevent accidental disclosure, meaning that there is a margin of error in the data and these figures should be treated as a guide only.

Percentage of Working-age Population Claiming Jobseekers Allowance: Jan (Q1), Apr (Q2), Jul (Q3) and Oct (Q4) 2010-14, by Learning Community. Source: NOMIS/ NRS



The above chart shows that the unemployment rate in Tweeddale has been consistently amongst the lowest of all the Learning Communities in Scotland since 2010 and is continuing to fall, in line with the Scottish Borders and Scottish averages. Again, there will be significant differences in the rates of change and the timelines between the most-deprived and the least-deprived parts of the Learning Community, which can be examined in more detail if required.

Section 3: Health

3.1: Hospital Admissions for chronic conditions and lifestyle-related illnesses

Hospital Admissions – all ages, both sexes, rate per 100,000 population, 2012 Source: SNS

Indicator	Tweeddale	Scottish	Scotland
		Borders	
Accidents	1,408	1,373	1,307
Emergency admissions	11,725	12,143	10,194
Emergency admissions, age 65+	25,115	25,541	25,493
Coronary Heart Disease	574	602	489
Cerebrovascular Disease (stroke)	366	331	263
Cancer	3,121	3,179	2,669

The above statistics show that Tweeddale has rates of hospital admissions for several key indications of chronic morbidity and mortality that are higher than either the Scottish average or Scottish Borders average.

The rate of accidents is higher in Tweeddale than Scottish Borders and Scottish averages. The reasons for this are unexplained but the preferred term used by NHS for "accidents" is "Unintentional Injury", reflecting that many "accidents" are preventable. The most common unintentional injuries in under 65s are road traffic accidents and alcohol-related incidents, whilst slips, trips and falls are common in the over 65 age group.

Unintentional injury is included in the figures for Emergency Admissions, which is regarded as a headline indicator due to its resourcing issues in NHS Accident & Emergency Departments throughout Scotland. The rate of emergency admissions overall in Tweeddale is high for Scotland but not for Scottish Borders. This is due to a higher rate of emergency admissions in the under 65 age group in Tweeddale, as the rate in the over 65s is lower than the Scottish Borders and Scottish averages. As well as Unintentional Injury, Emergency admissions include incidents with chronic or pre-existing health conditions, which are a common and partly avoidable reason for emergency admission, if the condition could have been better managed in a non-emergency setting before it became an emergency. Chronic poor health and increased risk of injury are regarded as indicators of deprivation although the reason for an increased rate of emergency admissions in Tweeddale is unclear.

Scottish Borders has a poorer record than the Scottish average for "the Big 3" causes of death and disability: coronary heart disease, stroke and cancer, but the reasons for this, and their patterns at Learning Community level are complex. Firstly, these rates are not standardised for the effects of age, so a higher rate is expected in areas with an older age profile. Secondly, these conditions are gender-related and partly genetic, so the individual may have been predisposed to developing the condition long before they came to live in their current locality. It does not take into account survival rates, which are high in Scottish Borders despite higher rates of admission.

Therefore, these figures do not reflect the whole story, but some comparisons can be useful to give a picture of levels of chronic, life-limiting health conditions in the locality. Tweeddale has levels of Coronary Heart Disease and cancer that are above the Scottish national average but below the Scottish Borders average. Rates of hospital admissions for stroke are above both the Scottish and the Scottish Borders averages. In part, the rates of hospital admissions reflect an indicator of need but does not indicate whether these needs are being met by local health services or whether patients have to travel long distances for treatment.

3.2: Maternity

Source: SNS

Indicator	Tweeddal	Scottish	Scotland
	е	Borders	
Percentage of live singleton births that are	1.9%	1.8%	2.0%
low birthweight 2011-13			
Percentage of mothers breastfeeding at the	75.2%	54.7%	48.4%
first postnatal visit, 2013-14			
Percentage exclusively breastfeeding at the	65.8%	41.8%	35.4%
first postnatal visit, 2013-14			
Percentage breastfeeding at the 6-8 week	66.8%	44.6%	37.9%
review, 2013-14			
Percentage exclusively breastfeeding at the	53.6%	32.4%	27.1%
6-8 week review, 2013-14			
Percentage of women smoking at booking of	14.4%	21.8%	19.0%
pregnancy, 2011-13			
Percentage of women at booking of	60.5%	52.4%	63.4%
pregnancy who have never smoked, 2011-13			
Percentage of first-time mothers aged 19 and	6.9%	11.8%	12.4%
under, 2009-11			
Percentage of first-time mothers aged 35 and	29.7%	14.6%	12.9%
over, 2009-11			

Babies with a birthweight of less than 2.5kg (usually in conjunction with being born prematurely) make up a very small proportion of all babies born in Scotland but they are significantly more at risk of illness in infancy and more likely to have developmental problems in childhood than healthy weight babies. The rate of low birthweight births is currently lower in Scottish Borders than the Scottish average, but has fluctuated in recent years. The rate in Tweeddale is slightly above the Scottish Borders average but below the Scottish average. All other indicators of neonatal health and wellbeing are significantly better in Tweeddale than the Scottish Borders average so this figure, on the face of it, is surprising. It may be compromised by small numbers of births which can cause statistical bias when compared against a figure with a larger number of births, such as that for Scottish Borders or Scotland. Therefore the statistic is interesting but not of concern unless it is verified by data from another source or it becomes a trend over time.

Scottish Borders has a poor record of maternal smoking, which is a known correlate of low birthweight and has a significant impact on the health of all children in the household. Tweeddale has a much lower rate of smoking in pregnancy than the Scottish Borders and Scottish averages. The rate of mothers-to-be who have never smoked is also better than the Scottish Borders average but not better than the Scottish average.

Scottish Government recommends that breastmilk is best for babies, preferably exclusively until at least the 6-8 week postnatal review. Breastfed babies are known

to enjoy better health and wellbeing throughout childhood and a poor uptake of breastfeeding correlates with multiple deprivation, indicating that it is related to educational, social and cultural issues.

Scottish Borders has a higher rate of new mothers who at least attempt to breastfeed their newborn babies than the Scottish average, and Tweeddale leads the way with this trend, with a significantly higher rate of breastfeeding at all stages. For various reasons, the initial rates drop off significantly by 6-8 weeks, particularly the rate still exclusively breastfeeding, but in Tweeddale the percentage still exclusively breastfeeding is around twice the Scottish average. The rate can never be 100% as breastfeeding is sometimes not possible for medical reasons and it will always be a matter of personal choice anyway.

Rates of teenage pregnancy were also significantly lower in Tweeddale than the Scottish Borders average. While planning to start a family at a younger age can be a positive decision, a high level of unplanned teenage pregnancy is regarded as an indicator of deprivation, particularly if the area has high levels of other deprivation indicators, such as welfare benefits dependency and poor educational outcomes.

A lower rate of teenage pregnancy often corresponds with a higher proportion of first time mothers aged 35+, as part of an increasing trend among women to delay pregnancy until they have achieved more of their academic and professional goals. This is often regarded as an indication of affluence, as it is associated with a higher level of material wellbeing and parental knowledge, which directly benefits the child. However, it is included as an indication of health and wellbeing because there is a higher risk of birthing difficulties and developmental problems for babies born to older mothers, and this has health and resourcing implications for the family and for local service providers. The percentage of first time mothers aged 35+ in Tweeddale is around twice the Scottish and Scottish Borders averages.

Section 4: Education and School Leaver Destinations

The following information for Tweeddale is for pupils who are resident in the area and attend school in Scottish Borders.

Data are for the school session 2012/13 unless otherwise indicated.

4.1: Pupil Profile

Source: SNS

Indicator	Tweeddale	Scottish	Scotland
		Borders	
Percentage of male secondary school pupils 16	34.6%	28.3%	29.3%
and over			
Percentage of female secondary school pupils 16	33.3%	30.6%	30.3%
and over			
Percentage of secondary school pupils 16 and	33.7%	29.5%	29.8%
over			
% primary attendance rate, 2010/11	96.2%	95.9%	94.8%
% secondary attendance rate, 2010/11	92.3%	91.8%	91.1%

This pupil profile shows that attendance rates in Tweeddale are higher both at primary and at secondary school level. Staying-on rates are also better than the Scottish Borders and Scottish averages, particularly for boys. Pupils can choose to stay on at school past the age of 16 or leave for a positive destination, but too many young people are leaving school at 16 due to poor attainment and not achieving a positive onward destination, particularly girls in more deprived areas.

4.2: Examination Results 2012-13

The following information is an indication of pupil performance at selected levels of attainment, at S4, S5 and S6. These three year groups represent three different cohorts, which were measured in the same year.

Source: SNS

Indicator	Tweeddale	Scottish Borders	Scotland
S4: % of pupils with English and Maths at SCQF level 3 or above	96.5%	96.1%	94.3%
S4: % of pupils with 5 awards at SCQF level 3 and above	96.2%	95.1%	94.4%
S4: % of pupils with 5 awards at SCQF level 4 and above	92.9%	84.6%	82.0%
S4: % of pupils with 5 awards at SCQF level 5 and above	62.0%	46.9%	39.4%
S5: % of pupils with 1 award at SCQF level 6 and above	68.0%	62.8%	56.4%
S5: % of pupils with 3 awards at SCQF level 6 and above	49.2%	39.6%	33.5%
S5: % of pupils with 5 awards at SCQF level 6 and above	27.7%	16.6%	15.8%
S6: % of pupils with 1 award at SCQF level 7 and above	31.9%	29.5%	29.1%
S6: % of pupils with 3 awards at SCQF level 6 and above	69.4%	67.7%	61.0%
S6: % of pupils with 5 awards at SCQF level 6 and above	53.8%	48.3%	43.6%

Educational attainment in Scottish Borders is consistently better than the Scottish average but there are wide variations at Learning Community level and over time, partly due to the small numbers of pupils involved at locality-level. There is also a strong association between educational attainment and Multiple Deprivation, particularly at S5 level. The above statistics show that secondary school pupils resident in Tweeddale have consistently higher educational attainment at all stages and levels in their senior year groups.

An impressive 92.9% of pupils from Tweeddale attained 5 awards at SCQF level 4 at the end of S4 ("General" Standard Grade), which is well above the Scottish Borders and Scottish averages. Included in this figure is the proportion of S4 pupils attaining the "gold standard" of 5 awards at SCQF Level 5 ("Credit" Standard Grade), which again is significantly higher than the Scottish Borders and Scottish averages and means more 16-year olds in Tweeddale are better-prepared to tackle a more diverse range of subjects in the demanding Higher Grade curriculum than students elsewhere in Scotland.

At the other end of the scale, a minority of pupils continue to leave Scottish schools at the age of 16 without basic qualifications in literacy and numeracy. An

overwhelmingly high proportion of S4 pupils in Tweeddale, and more than on Scottish Borders or Scottish averages, did attain at least "Foundation-level" Standard Grade English and Maths. Of these, almost all went on to attain at least 5 "Foundation-level" Standard Grades, which is again better than the Scottish Borders and Scottish averages. This shows that the secondary education system in Tweeddale is effective in giving young people who are in danger of leaving school with few or no qualifications a better start to their adult life than if they had gone to school elsewhere in Scotland. Standard Grades are currently being replaced by National Qualifications and the above measure for assessing basic literacy and numeracy will be raised to a higher minimum standard than it is now.

The percentage of S5 pupils in Tweeddale attaining the "gold standard" of 5 awards at SCQF level 6 ("Higher" level) is also well above the Scottish Borders average and almost double the Scottish average. This is an indicator of excellence, which is only awarded to the highest-achieving 16% of S5 pupils in Scotland but in Tweeddale it is awarded to 27% of resident S5 pupils. However, these rates may vary from year to year due to low pupil numbers. Proportions of S5 pupils attaining more modest numbers of Highers was also considerably higher in Tweeddale than elsewhere in Scottish Borders and Scotland and a massive 70% managed to attain at least one Higher.

The awards are cumulative, so if a pupil requires 5 Highers or equivalent for entrance to Higher Education and does not attain them by the end of S5, they can try again in S6. 53.8% of pupils in Tweeddale had attained this level by the end of S6, again higher than the Scottish Borders and Scottish averages and means that over half of the S6 students in Tweeddale who have stayed at school as long as they could in order to maximise their qualifications, leave with the highest levels of excellence and have the best prospects for their onward career or educational choices.

S6 pupils who intend to go to Higher Education can supplement their Highers with Advanced Highers (SCQF Level 7), which, in combination with Highers, enables them to compete directly for university places with holders of A-levels. Again, a higher proportion of students in Tweeddale manage to attain this, compared with the Scottish Borders and Scottish averages. Many Higher Education institutions require a minimum of one Advanced Higher combined with at least four A or B passes at Higher level to be successful for the most in-demand courses.

4.3: School Leaver Destinations (initial destinations), 2012-13

Indicator	Tweeddale	Scottish	Scotland
		Borders	
% Higher Education	41.2%	36.8%	36.5%
% Further Education	16.4%	32.1%	27.8%
% training	3.5%	2.8%	6.3%
% employment	29.7%	20.1%	20.9%
% unemployed	9.2%	7.7%	8.3%
% still in a positive destination 6 months on	91.0%	92.1%	90.0%
% in "other" destinations 6 months on	9.0%	7.9%	10.0%

As expected from the higher level of excellence attained in secondary school by Tweeddale school leavers, a higher proportion than average went on to Higher Education or straight into employment. This shows that, on average, Tweeddale school leavers are better equipped to be successful adult learners and contributors to the economy than if they were resident elsewhere in Scotland.

Securing a long-term positive destination after school is a difficult transition in every young person's life, and the above figures may mask the considerable variations in school leaver destinations at a small area level. This makes it hard to target resources to those who need extra support in their transition from school into a positive destination. The proportion of Tweeddale school leavers going into unemployment is higher than both the Scottish Borders and Scottish averages and the proportion of school leavers still in a positive destination 6 months on is lower than the Scottish Borders average. This shows that a significant minority of school leavers from Tweeddale struggle to move on to work or study, and many of those who do not manage it straight away may still be struggling 6 months later.

Further Education provides an essential link to supporting school leavers who require additional vocational qualifications for a chosen career path or need to top up their school qualifications. Students in Galashiels and Hawick benefit from the affordability and convenience of having Borders College campuses in their communities but Tweeddale residents need to travel much further to access these services. Consequently, the proportion of Tweeddale school leavers going into Further Education is below the Scottish Borders and Scottish averages.

Section 5: Scottish Index of Multiple Deprivation, 2012

Statistics from the Scottish Index of Multiple Deprivation (SIMD) 2012 are collected at Datazone level. Datazones are local communities of around 750 people, for which a wide range of small-area demographic statistics are available. They form a complete grid for all of Scotland so that a community in Scottish Borders can be compared, in terms of its relative deprivation, against any other community in Scotland.

The 2012 SIMD consists of 7 deprivation domains, which measure all measurable aspects of deprivation: income, employment, health, education, access to services, crime, and housing. Each domain is scored according to these "Deprivation Indicators" and the scores are added up, weighted and factored down to produce one overall SIMD score. These scores are then ranked, to produce an index of relative deprivation for every datazone in Scotland.

Scotland has 6,505 datazones so with an overall deprivation score, plus a score for each of the 7 domains for each datazone, this can result in a confusing collection of scores. These results can be simplified by presenting each datazone in terms of its vigintile (5% bracket) for each domain and for overall deprivation, where a datazone in vigintile no. 1 is amongst the 5% most-deprived in Scotland and vigintile no 20 is amongst the 5% least-deprived in Scotland. These vigintiles can be grouped together, so datazones in vigintiles 1-3 represent the 15% most-deprived in Scotland.

Tweeddale has 20 datazones, of which only 4 are more deprived than the Scottish average. Two of them are in Peebles: the area around Dalatho Street and the area around Connor Street; one is the east side of Innerleithen and the last one is Walkerburn. Peebles is an example of a small rural town where differences in equality and living standards can occur almost side by side. All of the area south of the River Tweed is considerably less deprived than the Scottish average and the area around Edderston Road is within the 10% least-deprived in Scotland. All of West Linton is within the 15% least-deprived in Scotland.

Several communities in Tweeddale score above-average levels of deprivation in one or more of the "deprivation domains" which make up the Scottish Index of Multiple Deprivation. When a community scores high in three or more deprivation domains, this constitutes Multiple Deprivation which puts the community at risk of a downward spiral of repeatedly poor outcomes, poor expectations, population loss and devaluation of the community which is difficult to reverse once it becomes severe. Individual deprivation indicators are easier to address, and should be addressed before multiple deprivation becomes established. Parts of Peebles north of the River Tweed suffer from relatively high levels of health deprivation, meaning that the deprivation-related indications of health and wellbeing are not as good as would be expected for a population of its age structure. This has an impact on an individual's wellbeing and their ability to work, which can lead to other indications of deprivation.

Many rural communities outside Peebles, Innerleithen and West Linton have high levels of geographic access deprivation: Carlops, Romannobridge, Eddleston, Glentress and Manor Valley, Stobo, Blyth Bridge and Skirling are amongst the 5% most access-deprived communities in Scotland. Nevertheless, these rural communities have few other indications of social distress apart from their isolation, which is not necessarily a problem for those with private transport. It does underline the vulnerability of residents in these communities who lack the means to access services, particularly if the area also has poor broadband and telecommunications coverage.

The twenty Datazones in the Tweeddale Learning Community, with their 2012 Multiple Deprivation Vigintile, are as follows:

Datazone	Datazone Name	Vigintile
S01005458	Peebles - Dalatho Street area	8
S01005438	Innerleithen - East	9
S01005439	Walkerburn	9
S01005457	Peebles - Connor Street area	9
S01005455	Peebles – Cuddyside area	11
S01005394	Broughton & Upper Tweed	13
S01005435	Innerleithen – South	13
S01005442	Glentress & Manor Valley	15
S01005443	Innerleithen - North Central	15
S01005447	Peebles - Gallow Hill area	15
S01005451	Peebles - Springhill Road area	15
S01005459	Stobo/Blyth Bridge/ Skirling	15
S01005454	Peebles - Eastgate area	16
S01005468	Eddleston	16
S01005476	Carlops/ Romannobridge	16
S01005448	Peebles - Kingsmeadows Gardens area	17
S01005456	Peebles - March Street area	18
S01005470	West Linton – Lower	18
S01005471	West Linton – Upper	18
S01005452	Peebles - Edderston Road area	19