

Cultural Services: performance during 2015/16 (note: services managed by SBC during 15/16) 📿



OUTCOME 1: IMPROVED HEALTH AND WELL-BEING

4963

adults

BOOK BUGS

469

08

Book bug sessions held, reaching:

5776

library books issued to those who are housebound/ in care homes

511 books on prescription issued

LIBRARY BOOKS

27.353

- Working with NHS Borders and Early Years, Book Bugs literacy programme encourages a lifelong love of books and reading benefiting children as well as their parents and carers
- The library delivery service provides a link to the outside world as well as supplying selected literature to those who can't visit their local facilities
- Books on prescription, a NHS initiative, looks at alternatives to prescribed drugs in the form of self-help books

OUTCOME 2: ENHANCED LEARNING OPPORTUNITIES, TRAINING & EXPERIENCES

LIBRARIES

303,462

73,082

virtual visits

17,558 active members PARTICIPANT NUMBERS

433 library based learning

11,616 Museum/ Galleries outreach

653 Heritage Hub outreach As well as hosting a tent at the Borders Book Festival (providing opportunities for young people to interview the likes of BBC's James Naughtie), VOMO continues to help individuals on a very personal level:

- Esme, diagnosed with Asperger's Syndrome, suffers from panic and anxiety and felt unable to attend school and as a result has been home-educated. 2 years with VOMO has developed her confidence and self-esteem
- Emily is a 17 year-old transgender woman who has recently begun the transition process, having attended VOMO for several months before. "I felt that VOMO was the first place I could truly be myself." The team has worked hard to create a safe and open environment
- Dylan was referred to VOMO from school. Since joining, his skills have increased enabling him to produce quality work within a group. As well as creating his own music he is now teaching other young people



LIBRARIES

Libraries are valuable learning resources in communities and provide public access to the internet, IT and learning sessions such as "Get Clicking"

MUSEUMS, GALLERIES AND HERITAGE HUB

Museums, galleries and Heritage Hub get out and about across our large rural area, with varied programmes delivered, for example, within schools.



Cultural Services: performance during 2015/16 (note: services managed by SBC during 15/16) 🕻



OUTCOME 3: INCREASED ECONOMIC BENEFITS

08




CREATIVE ARTS BUSINESS NETWORK (CABN) http://www.cabn.info/about-cabn.html creas

CABN also helps the local economy by providing support to the creative arts sector, including businesses, in the Scottish Borders. Here are 2 examples of who CABN has helped during 2015/16




SARAH TAYLOR is a designer maker, working in e-textiles and combines optical fibres within woven textiles and design-led artefacts. She uses traditional, craft-based processes in conjunction with digital and responsive technologies. Sarah has received support through CABN over a number of years, including one to one advice and attendance at CABN run networking events.

"Support from CABN was really pivotal for me (having left full-time employment and returning to the Borders). Not only was I able to feel connected and part of the wider creative community through their regular Bulletin, I benefited from mentoring support at a time I needed it most"



ELISE ALDEN (pen name) writes edgy contemporary and historical romance, and science fiction. When Elise first made contact with CABN in 2013, she was a busy mum of two young children, but had completed a creative writing course, and written an initial draft of her first novel. Since 2013, her journey to becoming a successful fulltime writer, earning her living from commercial fiction, has been fast and furious, and has been supported by CABN, including from CABN Literature Advocate (and professional writer) Jules Horne.

'If it was not for the support offered by Jules, and the wider support available via CABN, Elise does not think she would be published.'





Cultural Services: performance during 2015/16 (note: services managed by SBC during 15/16) 🕻



OUTCOME 4: ENHANCED PATHWAYS, PARTNERSHIPS, AND ACCESS TO SERVICES

MOBILE LIBRARIES

users each quarter (approx.)

67,073

books issued

1,300

80

LIVE EVENTS IN THE COMMUNITY:

PERFORMING ARTS PARTNERSHIP

2,316 audience members

BORDERS LIVE TOURING

691 participants



BORDERS LIVE TOURING

Border Live Touring (BLT) is a rural touring scheme funded by Creative Scotland and Heart of Hawick. It provides rural communities across the region with a wide range of high quality, professional touring performances which are brought to local halls and venues.

PERFORMING ARTS PARTNERSHIP

Performing Arts Partnership supports, promotes and develops performing arts activity across the Scottish Borders. In partnership with local and national organisations, third parties and the voluntary sector, it develops projects in the community.

OUTCOME 5: STRONGER COMMUNITIES

COMMUNITY CENTRES & HALLS APPROX. NUMBER OF LETS PER QTR

1000 Public Hall lets **3000** Community Centre lets



576 people gave up their time to **volunteer for cultural services** Affordable space allows groups of mixed ages and gender to deliver, in the heart of their community, from Art to Zumba.

For example:

- a group of flautists meet in Melrose Corn Exchange monthly, aged 13 to 75, sharing experience and passion for music
- Borders Youth Theatre uses halls to provide a forum for home-schooled pupils to mix with their peer group.

OUTCOME 6: INCREASINGLY EFFECTIVE OPERATIONS

EXTERNAL FUNDING

£379k gained in 2015/16, including:

£27.016

from Creative Scotland's "Place Partnership" for core **Creative Arts Business Network** (CABN) work (levered by £33,120 from SBC)

£12,500

from Creative Scotland and Dumfries & Galloway Council for **South of Scotland Visual Artist & Craft Maker Award Scheme 2015-16** (levered by £2,500 from SBC)

£99,712

from Creative Scotland's National Youth Awards Programme for **VOMO** – arts in the frame (time to shine).

NOTE: From Q1 2016/17, other operational measures e.g. financial information, customer satisfaction, energy usage, will be presented for Live Borders as a whole.







Community Sports Hubs

are where clubs and local organisations work together, share information, resources amd expertise.

David Moffat, Tweedbank Thistle Football Club:

"Attending the Tweedbank Hub has been great for our club as well as me personally. Meetings are friendly, and are useful to listen to and share good practice with other clubs, and find out how to go about getting funding. Having Mark, the Club Development officer from Live Borders there is a huge benefit"

• culture • s	port • arts	 volunteer 	ring • exercise •	culture • sport	• arts • volunteering •
Our performance d	uring 2015/2016	00			
FINANCE (BSLT FACILITIES ONLY, N INCOME	OW LIVE BORDERS) INCOME/ EXPENDITURE	COST PER VISIT	SWIM BORDERS DIRECT DEBIT 2906 (Q4)	STANDARDS AUDIT 70 (Q4) target = 70 physical checks of buildings- condition, cleanliness,	WORK WITH PARTNERS 18 programmes were delivered with, or on behalf of partners
£5,527,892 of which £3.186m from admissions and membership	RATIO 57.54%	£6.97	(up from 2889 in Q4 15/16)	(up from 67 in Q4 2014/15)	(up from 13 in 14/15)
EXPENDITURE £5,536,676 from sales, staffing and expenses	surplus/deficit -£8784	SBC SUBSIDY PER VISIT £3.04	OTHER MEMBERSHIP 2775 (Q4)	ENERGY CONSUMPTION 69.3 (Q4) energy used per square metre	EXTERNAL FUNDING £324,354 including sportscotland grant for Eyemouth Leisure Centre
			up from 2472 in Q4 15/16	(down from 70.4 in Q4 14/15)	(up from £231,451 in 14/15)

For more on performance visit www.scotborders.gov.uk/performance or email performance@scotborders.gov.uk Correct at time of publication: 16 August 2016.

*Performance indicators with a quarter lag in data.

APPPENDIX 2: Live Borders Performance Measures, Q4 2015/16

(note: performance is for Borders Sport and Leisure Trust (BSLT) only, up to end March 2016)



Quarterly Performance Measures

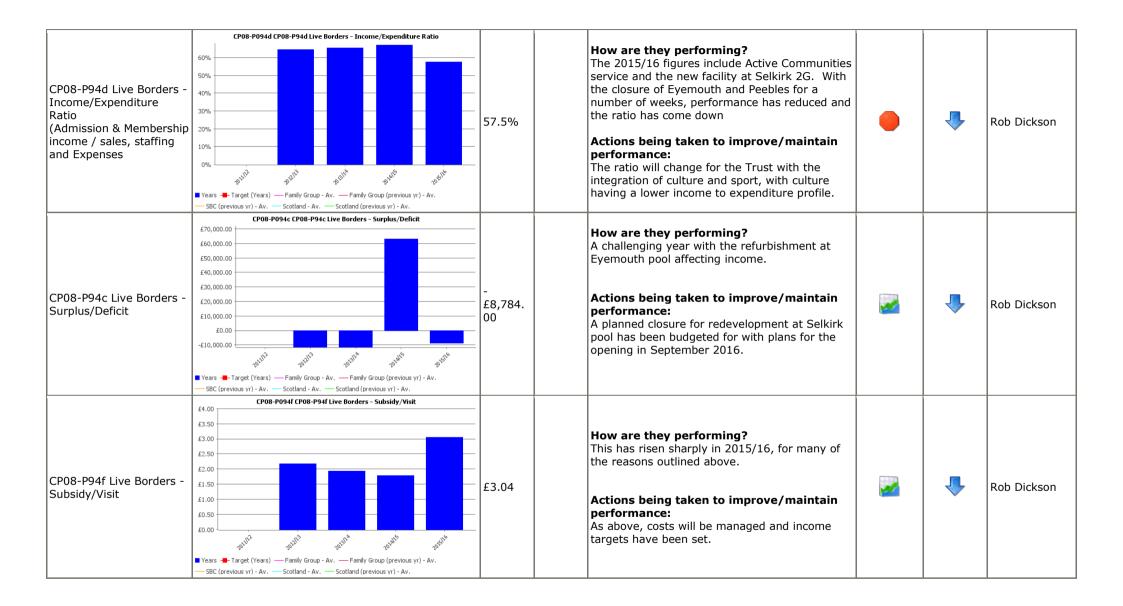
Short Name	Trend Chart	Q4 201	5/16	Commentary	Traffic	Long Term Trend	Managed By
		Value	Target		Light Icon		
CP08-P93a Live Borders - Total number of people admitted to Live Borders facilities and programmes (cumulative)	CP08-P093a CP08-P93a Live Borders - Total number of people admitted to Live Borders 1,300,000 1,200,000 1,200,000 1,000,000 900,000 600,000 500,000 500,000 100,000 0 0 0 0 0 0 0 0 0 0 0 0	1,247, 712	1,248, 998	 How are they performing? Participant numbers have dipped slightly as a result of facility closures (see below). In addition, "pay as you go" classes have been a challenge and did not meet expected targets. Health development programmes were adversely affected by staff vacancy, however, with an officer now in post good progress is being made. Actions being taken to improve/maintain performance: There is a continued focus on delivering the Trust's 2015- 2019 sports strategy to increase participation. This will include the launch of new membership package in September 2016 			Rob Dickson
CP08-P93b Live Borders - Admissions - Pool (cumulative) CP08-P93c Live Borders - Admissions - Other (non-swim) (cumulative)	BSLT - Admissions Comparative Chart 400,000 - 350,000 - 250,000 - 150,000 - 50,000 - 0	368,2 58 441,8 01		 How are they performing? Pool admissions are down from last year as a result of the closure of Eyemouth Leisure Centre for refurbishment and Peebles swimming pool following flooding Other admissions are up when compared to the same time last year. This is due in part to increases in recreational sport activities amongst 5-16 year olds and over 65s Actions being taken to improve/maintain performance: Both pools are now open, with planned closure at Selkirk from May 2016. Continue to drive innovation and maximise space. Selkirk 2G opened in August 2015. 			Rob Dickson

Short Name	Trend Chart		5/16	Commentant	Traffic	Long Term	Managed Dv
Short Name			Target	Commentary	Light Icon	Trend	Managed By
CP08-P94e Live Borders - Cost/Visit	CP08-P094e CP08-P94e Live Borders - Cost/Visit £8.00 £7.00 £6.00 £7.00 £6.00 £7.00 £6.00 £7.00 £6.00 £7.00 £7.00 £7.00 £7.00 £7.00 £7.00 £7.00 £7.00 £7.00 £7.00 £7.00 £7.00 £7.00 £7.00 £7.00 £7.00 £7.00 £7.00 £7.00 £7.00 £7.00 £7.00 £7.00 £7.00 £7.00 £7.00 £7.00 £7.00 £7.00 £7.00 £7.00 £7.00 £7.00 £7.00 £7.00 £7.00 £7.00 £7.00 <td>£6.97</td> <td></td> <td> How are they performing? The cost per visit is now higher than it was during quarter 4 last year, but has come down slightly since Q3 this year. Comparison to Q3 reflects the opening of Eyemouth pool. Q4 includes partial closure at Eyemouth and Peebles, against a strong Q4 in 2014/15. Actions being taken to improve/maintain performance: Pools will be actively promoted following the closures and should bring the cost per visit down. </td> <td></td> <td>•</td> <td>Rob Dickson</td>	£6.97		 How are they performing? The cost per visit is now higher than it was during quarter 4 last year, but has come down slightly since Q3 this year. Comparison to Q3 reflects the opening of Eyemouth pool. Q4 includes partial closure at Eyemouth and Peebles, against a strong Q4 in 2014/15. Actions being taken to improve/maintain performance: Pools will be actively promoted following the closures and should bring the cost per visit down. 		•	Rob Dickson
CP08-P95b Live Borders - Current Swim Borders Direct Debits (quarters)	CP08-P095b CP08-P95b Live Borders - Current Swim Borders Direct Debits (quarters) 2,750	2,906		How a they performing? The increase in total membership is mainly attributable to "other" active membership (as opposed to Swim Borders). There has been strong performance following a membership review and a staff focus, resulting in positive Q4 membership numbers.			Rob Dickson
CP08-P95c Live Borders - Current Membership (Other) (quarters)	CP08-P095c CP08-P095c Live Borders - Current Membership (Other) (quarters) 2,750 2,500 2,200 2,200 1,750 1,500 1,000 750 250 0 2,500 0 2,500 0 2,000 1,750 1,000 750 250 0 250 0 250 0 250 0 250 0 250 0 250 0 250 0 250 0 250 0 250 0 250 0 250 0 250 250 250 250	2,775		Actions being taken to improve/maintain performance: In relation to Swim Borders, additional classes and a new teaching team should help increase this during 2016/17. Following review, a new membership package will be launched in September 2016. Opportunities presented by the new integrated Trust will be explored e.g. cross-marketing			Rob Dickson

Short Name	Trend Chart		5/16	Commentary	Traffic	Long Term	Managed By
			Target	- Commentary	Light Icon	Trend	манауец Бу
CP08-P96 Live Borders - Customer Satisfaction	CP08-P096 CP08-P96 Live Borders - Customer Satisfaction	14	10	 How are they performing? Work continues to develop the process to ensure that this measure, using the robust Net Promoter Score (NPS) measure. However, performance over target in year 1 is positive. Actions being taken to improve/maintain performance: Continued focus on delivering the Trust's 2015-2019 sports strategy to increase participation and impact positively on customer satisfaction across all facilities and programmes. Opportunities presented by the new integrated Trust will be explored. 			Rob Dickson
CP08-P97 Live Borders - Standards Audit	CP08-P097 CP08-P97 Live Borders - Standards Audit	70	70	 How are they performing? A positive increase in standards has been achieved across sites. A change in approach to use a team of auditors has led to a number of inconsistencies and led to a review of the audit team. Actions being taken to improve/maintain performance: A more robust and consistent approach is now being applied for sport in 2016/17. Review of the audit to take place following integration. 	0		Rob Dickson
CP08-P98 Live Borders - Energy Consumption	CP08-P098 CP08-P98 Live Borders - Energy Consumption	69.3	70.77	 How are they performing? Following a few challenges with energy monitoring in the early part of the year, positive management has resulted in a small reduction achieved overall since Q4 last year. Actions being taken to improve/maintain performance: The use of the Trust's current energy management system has been extended. Work will now be undertaken with SBC Estates on properties relating to the delivery of Cultural Services 		•	Rob Dickson

Short Name	Trend Chart			Commontary	Traffic	Long Term	Managad Div
Short Name		Value	Target	Commentary	Light Icon	Trend	Managed By
CP08-P94a Live Borders - Income (from admissions & membership only)	CP08-P094a CP08-P94a Live Borders - Income (from admissions & membership only) £3,000,000.00 £2,500,000.00 £2,000,000.00	n 	Income from adm increased since la	How are they performing? Income from admissions and membership has increased since last year, and has been increasing year on year.			Rob Dickson
	£1,500,000.00 £1,000,000.00 £500,000.00 £0.00 £0.00 £0.00 £0.00 £0.00 £0.00 £0.00 £0.00 £0.00 £0.00 £0.00 £0.00 £0.00 £0.00 £0.00 £0.00 £0.00 £0.00 £0.00 £0.00 £0.00 £0.00 £0.00 £0.00 £0.00 £0.00 £0.00 £0.00 £0.00 £0.00 £0.00 £0.00 £0.00 £0.00 £0.00 £0.00 £0.00 £0.00 £0.00 £0.00 £0.00 £0.00 £0.00 £0.00 £0.00 £0.00 £0.00 £0.00 £0.00 £0.00 £0.00 £0.00 £0.00 £0.00 £0.00 £0.00 £0.00 £0.00 £0.00 £0.00 £0.00 £0.00 £0.00 £0.00 £0.00 £0.00 £0.00 £0.00 £0.00 £0.00 £0.00 £0.00 £0.00 £0.00 £0.00 £0.00 £0.00 £0.00 £0.00 £0.00 £0.00 £0.00 £0.00 £0.00 £0.00 £0.00 £0.00 £0.00 £0.00 £0.00 £0.00 £0.00 £0.00 £0.00 £0.00 £0.00 £0.00 £0.00 £0.00 £0.00 £0.00 £0.00 £0.00 £0.00 £0.00 £0.00 £0.00 £0.00 £0.00 £0.00 £0.00 £0.00 £0.00 £0.00 £0.00 £0.00 £0.00 £0.00 £0.00 £0.00 £0.00 £0.00 £0.00 £0.00 £0.00 £0.00 £0.00 £0.00 £0.00 £0.00 £0.00 £0.00 £0.00 £0.00 £0.00 £0.00 £0.00 £0.00 £0.00 £0.00 £0.00 £0.00 £0.00 £0.00 £0.00 £0.00 £0.00 £0.00 £0.00 £0.00 £0.00 £0.00 £0.00 £0.00 £0.00 £0.00 £0.00 £0.00 £0.00 £0.00 £0.00 £0.00 £0.00 £0.00 £0.00 £0.00 £0.00 £0.00 £0.00 £0.00 £0.00 £0.00 £0.00 £0.00 £0.00 £0.00 £0.00 £0.00 £0.00 £0.00 £0.00 £0.00 £0.00 £0.00 £0.00 £0.00 £0.00 £0.00 £0.00 £0.00 £0.00 £0.00 £0.00 £0.00 £0.00 £0.00 £0.00 £0.00 £0.00 £0.00 £0.00 £0.00 £0.00 £0.00 £0.00 £0.00 £0.00 £0.00 £0.00 £0.00 £0.00 £0.00 £0.00 £0.00 £0.00 £0.00 £0.00 £0.00 £0.00 £0.00 £0.00 £0.00 £0.00 £0.00 £0.00 £0.00 £0.00 £0.00 £0.00 £0.00 £0.00 £0.00 £0.00 £0.00 £0.00 £0.00 £0.00 £0.00 £0.00 £0.00 £0.00 £0.00 £0.00 £0.00 £0.00 £0.00 £0.00 £0.00 £0.00 £0.00 £0.00 £0.00 £0.00 £0.00 £0.00 £0.00 £0.00 £0.00 £0.00 £0.00 £0.00 £0.00 £0.00 £0.00 £0.00 £0.00 £0.00 £0.00 £0.00 £0.00 £0.00 £0.00 £0.00 £0.00 £0.00 £0.00 £0.00 £0.00 £0.00 £0.00 £0.00 £0.00 £0.00 £0.00 £0.00 £0.00 £			Actions being taken to improve/maintain performance: Continued focus on delivering the Trust's 2015- 2019 sports strategy to increase participation. The review of the membership package has been completed and will be launched in September. A review of class provision has also be undertaken.			
CP08-P94b Live Borders - Expenditure (from sales, staffing and expenses only)	CP08-P094b CP08-P94b Live Borders - Expenditure (from sales, staffing and expenses only) £5,500,000.00 £5,000,000.00 £4,500,000.00 £4,000,000.00 £3,500,000.00 £3,500,000.00 £3,500,000.00 £3,500,000.00 £3,500,000.00 £3,500,000.00 £3,500,000.00 £1,500,000.00 £1,500,000.00 £0,000 £0,000 £0,000 £0,000 £1,500,000.00 £0,000 £1,500,000.00 £1,500,000.00 £0,000 £1,500,000.00 £1,500,000.00 £0,000 £1,500,000.00 £0,000 £1,500,000.00 £0,000 £1,500,000.00 £0,000 £0,000 £1,500,000.00 £0,000 £0,000 £0,000 £0,000 £0,000 £0,000 £0,000 £0,000	£5,536, 676.00		 How are they performing? However, as income from admissions and membership has risen, expenditure has also risen over the last few years. 2015/16 had exceptional expenditure relating to the flooding at Peebles pool and one off integration costs. Actions being taken to improve/maintain performance: Following a number of one off costs in 2015/16 and the integration of sport and culture, costs will be managed in line with budgets. 			Rob Dickson

Annual Performance Measures



CP08-P156 Number of Live Borders Active Volunteers	CP08-P156 CP08-P156 Number of Live Borders Active Volunteers 1,750	1,923	1,261	 How are they performing? The Active Communities Team continues to enhance and upskill volunteers and coaches with the positive increase in numbers reflecting the amount of people achieving qualifications through courses and workshops delivered over the year. Actions being taken to improve/maintain performance: Ongoing programmes engaging with volunteers continue with positive volunteer engagement in cultural services. 		î	Rob Dickson
External funding	2014/15 = £231,451 2015/16 = £324,354			2015/16 funding included a Sportscotland grant for Eyemouth Leisure Centre to refurbishment the changing village and poolside. The 2015/16 target also included the plan to complete the Selkirk Leisure Centre refurbishment which attracted Sportscotland grant; however this has been delayed until 2016/17 and this funding will be reported as part of 2016/17 funding		î	Rob Dickson
Programmes delivered with, or on behalf of, partners	2014/15 = 13 2015/16 = 18			We were successful in obtaining 3- year funding for the MacMillan "Move More" programme and three new programmes have been supported by SFA.	0	î	Rob Dickson