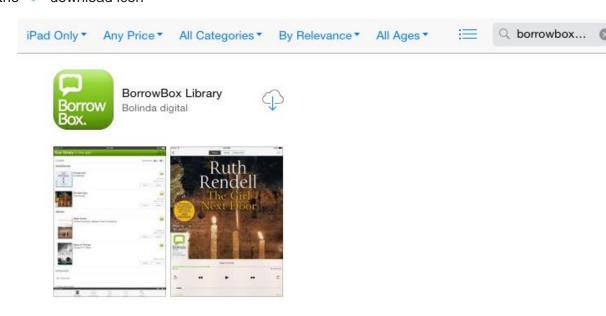




eBooks and eAudiobooks from Bolinda

To borrow an eBook or eAudiobook from Borrowbox using the iPad Mini download the **Borrowbox app** from the **AppStore** (You must be online to do this)

Open the **AppStore** and search for **Borrowbox** then download and install the app by tapping on the download icon



You may be prompted to enter your Apple ID password



Download Now

BorrowBox Library will now begin to download.

OK

Then tap OK to confirm the Download

Tap on **Open**



Borrow Box.

Or from the homepage tap the **Borrowbox** app icon

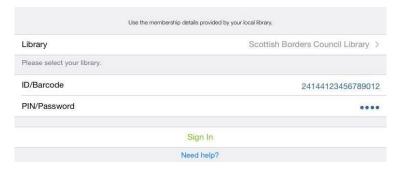
Type in **SCO** in the **Library** entry box







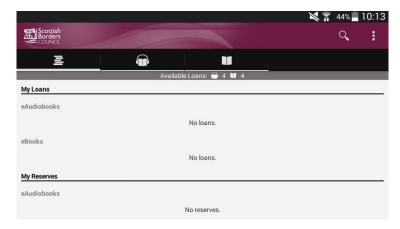
Select Scottish Borders Council Library



Enter your Library membership number and PIN then tap Sign in

Next tap AGREE to accept the Terms and Conditions

You will now be taken to your account, showing **Available Loans** and any borrower history If you have not already created a Bolinda account you will be prompted to do so now.



You can choose to borrow eBooks and eAudiobooks from Bolinda.

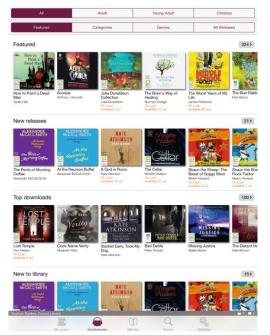
To view the eAudiobooks list click the eAudio icon eAudiobooks

To view the eBooks list click the **eBooks** icon eBooks

You will see a list of the featured items.








To view all items click the All Releases link at the top

Tap on an item to view full item information, and for eAudiobooks to hear a preview.



Once you have selected your item click Borrow and then Confirm Loan



Then tap Listen now







Or Read now








Reading/Listening

For audio books, the number of the track, the number of minutes and seconds left and how much time is left in total is displayed.



You can also access them from your Account page