

SCOTTISH BORDERS COUNCIL CORPORATE PRIORITIES **QUARTERLY PUBLIC PERFORMANCE REPORT: Q1 2015/16 (April-June)**

HOW ARE WE DOING?

In 2013, we published our Corporate Plan, with eight priorities to work towards over a five year period. This report gives you an overview of our progress.

For each priority, a selection of performance information has been presented to let you see how we are doing.

Where possible, quarterly (Q) data has been used, but this is not possible for every area of our work, for example, educational attainment.

Some of the data presented may be subject to minor amendments as end of year figures are compiled for reporting to the Scottish Government.

KEY:



On target

Just off target

Off target

For information

Position in Scotland



Q1 - Apr-Jun

Q2 - Jul-Sep

Q3 - Oct-Dec

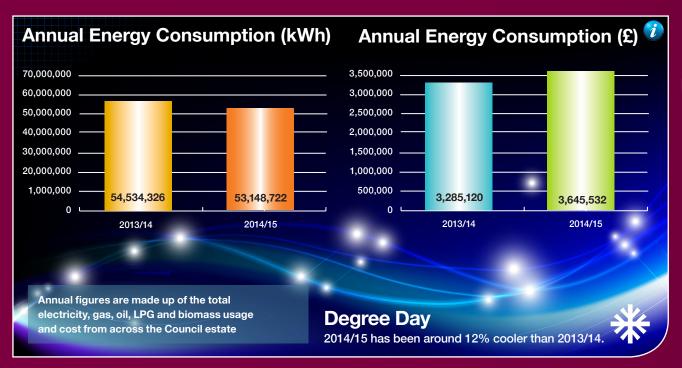
Q4 - Jan-Mar

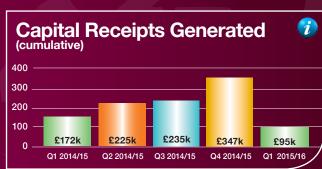


For more on performance visit www.scotborders.gov.uk/performance or email performance@scotborders.gov.uk Correct at time of publication: 18 August 2015. Please note some performance indicators have at least a guarter lag in data. OUR VISION

Scottish Borders COUNCIL


DEVELOP OUR ASSETS AND RESOURCES **HOW ARE WE DOING?**











Total number of contracts awarded vith community benefit clauses

12 Q4 2014/15 14 Q1 2015/16

For more on performance visit www.scotborders.gov.uk/performance or email performance@scotborders.gov.uk Correct at time of publication: 18 August 2015. Please note some performance indicators have at least a quarter lag in data.

Appendix 1: Scottish Borders Council Executive Committee – Quarterly Public Performance Report, August 2015 (Q1 2015/16)

Corporate Priority 7: Develop our assets and resources

Short Name	Trend Chart	Current Value	Commentary	Long Term Trend	Status against Target	Managed By
How much Council Tax is collected in a particular year?	CP07-P07P How much Council Tax is collected in a particular year? 90% 80% 70% 60% 32,21% 32,21% Quarters - Target (Quarters)	32.35%	How are we performing: Collection rates for Q1 are down slightly compared to the same period last year. Actions we are taking to improve/maintain performance: Steps will be taken over the coming months to target arrears and ensure collection rates are maximised.	\bar{V}		Jenni Craig; Portal Service Director
What % of industrial & commercial properties, owned by the Council, are occupied?	CPO7-P06P What % of industrial & commercial properties, owned by the Council, are occupied? 97.5% - 95% - 95% - 90% - 90% - 90% - 91% - 92% - 90% - 90% - 83% - 85% - 8	92%	How are we performing: The number of property enquiries has marginally increased on the first quarter of 2014/15. Actions we are taking to improve/maintain performance: We will continue to market property as widely as possible. The Borders Railway Inward Investment Prospectus website will provide a new tool for marketing when it goes live in August.		⊘	Bryan McGrath

Appendix 1: Scottish Borders Council Executive Committee – Quarterly Public Performance Report, August 2015 (Q1 2015/16)

Short Name	Trend Chart	Current Value	Commentary	Long Term Trend	Status against Target	Managed By
How much has the Council received for selling its fixed assets (e.g. buildings), shares or debt? (cumulative)	E800,000.00 £700,000.00 £700,000.00 £400,000.00 £300,000.00 £171,836.00 £225,054.00 £234,845.00 £347,360.00 £95,297.00 £0,00 €Quarters ■ Target (Quarters)	£95,297	How are we performing: Volume and value of sales proceed slowly in the first quarter of year and will increase as the year progresses. Two sales did conclude in Q1 2015/16: • Coledale Depot, Kelso • Land at Gunsgreen Park, Eyemouth Actions we are taking to improve/maintain performance: SBC is actively marketing 17 properties, and as part of its "Property and Assets" Corporate Transformation programme, is examining the whole estate with a view to rationalisation where possible and appropriate, including realising opportunities with partners.	₽		Andrew Drummon d-Hunt
How many properties are no longer required? (CP07-P23)	Executive - Properties no longer required 28 26 26 22 20 40 40 40 40 40 40 40 40 40 40 40 40 40	26	Observations: The Council has 26 properties surplus to requirements, of which a total of 17 properties are being actively marketed.		**	Andrew Drummon d-Hunt
How many properties are advertised for sale? (CP07-P24)	18 - 17 17 17 19 10 10 10 10 10 10 10 10 10 10 10 10 10	17	Expressions of interest in a few of the properties being marketed has resulted in negotiations commencing and potential closing dates being set.		~	Andrew Drummon d-Hunt
How many properties are under offer? (CP07- P25)	2 - 0 CP07-P23P ■ CP07-P24P ■ CP07-P25P	6	Of the 17 properties actively marketed there are currently 6 properties under offer. Negotiations continue with purchasers to conclude sales which are subject to planning consent. The 9 properties surplus to requirements not actively marketed are being held back awaiting title clarification or on offer to Community Groups.			Andrew Drummon d-Hunt

Appendix 1: Scottish Borders Council Executive Committee – Quarterly Public Performance Report, August 2015 (Q1 2015/16)

Short Name	Trend Chart	Current Value	Commentary	Long Term Trend	Managed By
Total Number of Contracts Awarded with Community Benefit Clauses (CBC) included	CPO7-P55P Total Number of Contracts Awarded with Community Benefit Clauses (CBC) included 17.5 15 12 12 14 14 15 15 16 17.5 19 10 10 17.5 10 10 10 10 10 10 10 10 10 10 10 10 10	14	How are we performing: As this is a new policy, this number and the increase since Q4 is encouraging and in line with expectations. The Community Benefit Co-ordinator continues to develop relationships with officers, contractors and communities through promotion of the policy. The key area of focus and consequently added value benefit is Construction related contracts. Actions we are taking to improve/maintain performance: The Community Benefit Policy Group and Stakeholder Sub-Group consider every appropriate contract for Added Value opportunities It should be noted that the actual number of the contracts awarded will be subject to natural variation dependant on the scope and scale of contract opportunities from the Council. It is also important to consider proportionality in relation to community benefit requirements expected from contractors. In Q2, new contracts are likely to include the Complex Needs development in Earlston, Wilton Park, Hawick and Chirnside Primary School.		Kathryn Dickson; Shona Smith

Appendix 1: Scottish Borders Council Executive Committee – Quarterly Public Performance Report, August 2015 (Q1 2015/16)

Short Name	Trend Chart	Current Value	Commentary	Long Term Trend	Status against Target	Managed By
Number of new Employment and Skills opportunities delivered as a result of Community Benefit Clauses (CBC)	CPOT-P59P Number of new Employment and Skills opportunities delivered as a result of Community Benefit Clauses (CBC) 17.5 15 12.5 10 7.5 2.5 2.5 10 Quarters Target (Quarters)	9	How are we performing: During Q4 Selkirk Flood Protection Scheme commenced, with ten new jobs created for local people, all of which are anticipated to continue until the end of the contract period. During Q1 further opportunities have been created. A local young person has commenced a Civil Engineering Apprenticeship, and a further four jobs have been delivered for local people. The contractor is engaging with both Selkirk and Ettrick and Yarrow Valley Community Councils and is providing support with projects such as dredging the curling pond in Ettrickbridge and sponsoring a St Marys Loch walking project. Additional benefits achieved from this contract include site visits for both students from Borders College and pupils from Selkirk High School. Support for the local common ridings has also been provided. Also during Q4 work began on the Demolition of the old Eyemouth High School. Three short term employment opportunities were created for people from the local area. Local contractors were used for elements of builder work involved in the contract, and a local haulier was contracted to transport recycled aggregates to three sites in the Eyemouth area. Further opportunities were achieved in Q1, with three further short term employment opportunities created. The main contractor for this contract has donated the old benches from the school to the local community trust with the refurbishment work on these coordinated with the Criminal Justice team Working with our Employability Services, our Tyre Management Services contract with Redpath Tyres initially delivered three work experience			Kathryn Dickson; Shona Smith

Appendix 1: Scottish Borders Council Executive Committee – Quarterly Public Performance Report, August 2015 (Q1 2015/16)

Short Name	Trend Chart	Current Value		Status against Target	Managed By
			placements and through this has subsequently secured two apprenticeships for local young people. A third apprenticeship is under consideration. In Q1, the Selkirk 2G Pitch contract delivered a work experience opportunity for an unemployment person, the work experience subsequently was converted into a short term job, with the person being provided with training and recruited for the duration of the project. Actions we are taking to improve/maintain performance: Monitoring of all contracted community benefit clause is in place to ensure delivery is achieved.		

Appendix 1: Scottish Borders Council Executive Committee – Quarterly Public Performance Report, August 2015 (Q1 2015/16)

Short Name	Trend Chart	Current Value	Commentary	Long Term Trend	Status against Target	Managed By
How much does the council spend on energy (£) - Annual	ocil spend on 4,500,000 32	3,645,5 32	Observations: Energy costs have risen for 2014/15, despite overall energy consumption being slightly down. Electricity and gas costs and consumption rose in 2014/15 (see graphs below), despite the year being very similar weather-wise to the previous year. Contributing factors to the rises were: Modifications to maximise the use of the GSHP heating system at Clovenfords Primary School A full year of operation of the new West Linton	₽	<u></u>	Andrew Drummon d-Hunt
What is the total energy consumption for the council (KWh) - Annual	CP07-P68P What is the total energy consumption for the council (KWh) - Annual 60,000,000 - 54,534,326	53,148, 722	primary School; Switch off of the biomass in the 3 PPP High Schools resulting in a rise in gas consumption (however, it should be noted that the increase in gas costs are and will be less than the cost of biomass); Being locked in to national energy contracts Corporate Transformation programmes around 'Energy Efficiency' and 'Property and Assets' will seek to reduce usage and cost, including examining the way we use and occupy the estate.			Andrew Drummon d-Hunt

Appendix 1: Scottish Borders Council Executive Committee – Quarterly Public Performance Report, August 2015 (Q1 2015/16)

Short Name	Trend Chart	Current Value	Commentary	Long Term Trend	Status against Target	Managed By
How much does the council spend on electricity (£)	2,250,000 - 2,000,000 - 1,970,457	2,378,1 60	See above			Andrew Drummon d-Hunt
How much does the council spend on gas $(£)$	1,750,000 - 1,500,000 - 1,250,000 - 1,000,000 -	792,638				Andrew Drummon d-Hunt
How much does the council spend on oil $(£)$	750,000 - 778,953 792,638 792,	444,492				Andrew Drummon d-Hunt
How much does the council spend on LPG (£)	© CP07-P11bP CP07-P12bP CP07-P13bP CP07-P14bP CP07-P15bP Electric Gas Oil LPG Biomass	17,248				Andrew Drummon d-Hunt
How much does the council spend on biomass (£)		12,994				Andrew Drummon d-Hunt
Electricity Consumption (KWh)	Executive - Utilities Consumption Comparitive (KWh) - Annual	19,773,3 54	See above			Andrew Drummon d-Hunt
Gas Consumption (KWh)	25,000,000 23,889,648 22,500,000 21,793,351 20,000,000 18,481,46 17,500,000 18,481,46	23,889,6 48				Andrew Drummon d-Hunt
Oil Consumption (KWh)	15,000,000 - 12,500,000 - 10,000,000 - 7,500,000 - 4,994,828	9,080,66 5				Andrew Drummon d-Hunt
LPG Consumption (KWh)	5,000,000 2,500,000 0 233,674 229,915175,140	229,915				Andrew Drummon d-Hunt
Biomass Consumption (KWh)	■ CP07-P11P ■ CP07-P12P ■ CP07-P13P ■ CP07-P14P ■ CP07-P15P Electric Gas Oil LPG Biomass	175,140				Andrew Drummon d-Hunt

Appendix 1: Scottish Borders Council Executive Committee – Quarterly Public Performance Report, August 2015 (Q1 2015/16)

Short Name	Trend Chart	Current Value		Term		Managed By
Number of Capital Projects where RAG status is "Green"	Executive - Capital Projects 100 - 101 101 101 101	101	How are we performing: Of the 113 capital projects being managed by the Capital Projects team, only one (Peebles 3G Pitch)			Andrew Drummon d-Hunt
Number of Capital Projects where RAG status is "Amber"	70 - 60 - 5n - 40 -	11	has a "red" status and has done so for the previous three reporting periods. Actions we are taking to improve/maintain			Andrew Drummon d-Hunt
Number of Capital Projects where RAG status is "Red"	30 - 20 - 18 - 11 - 11 - 1 - 1 - 1 - 1 - 1 - 1	1	performance: A Capital Projects tracker is now presented to Corporate Management Team and to the Executive Committee on a regular basis. In relation to Peebles specifically, a community consultation has taken place to identify a preferred location for the pitch and will be reported to Members in September 2015.		<u></u>	Andrew Drummon d-Hunt