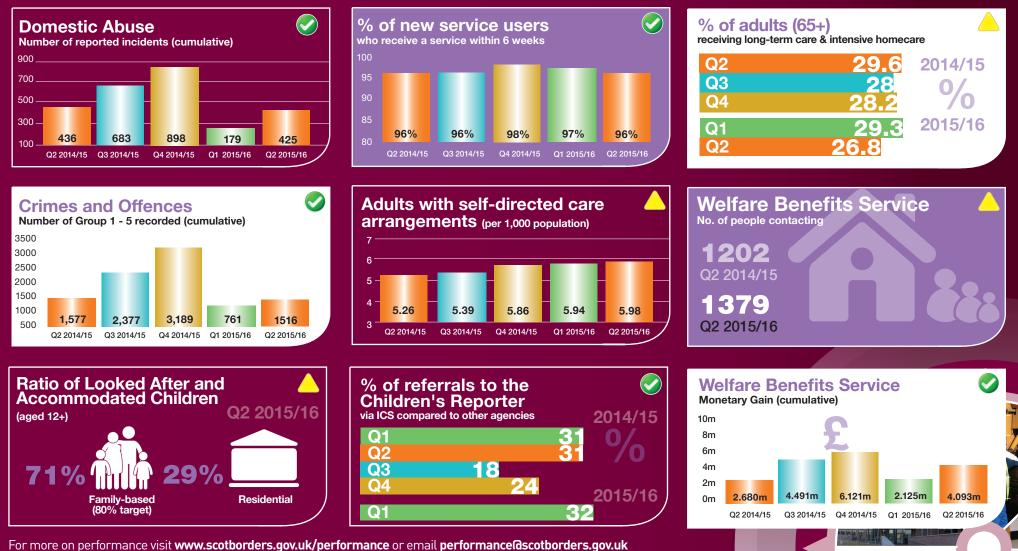


03

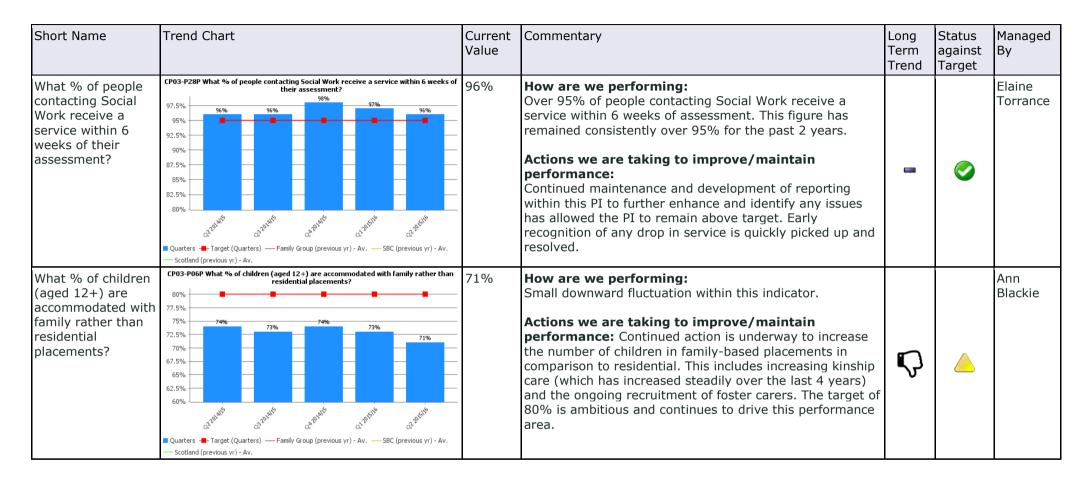
PROVIDE HIGH QUALITY SUPPORT, CARE AND PROTECTION TO CHILDREN, YOUNG PEOPLE, ADULTS, FAMILIES, AND OLDER PEOPLE **HOW ARE WE DOING?**



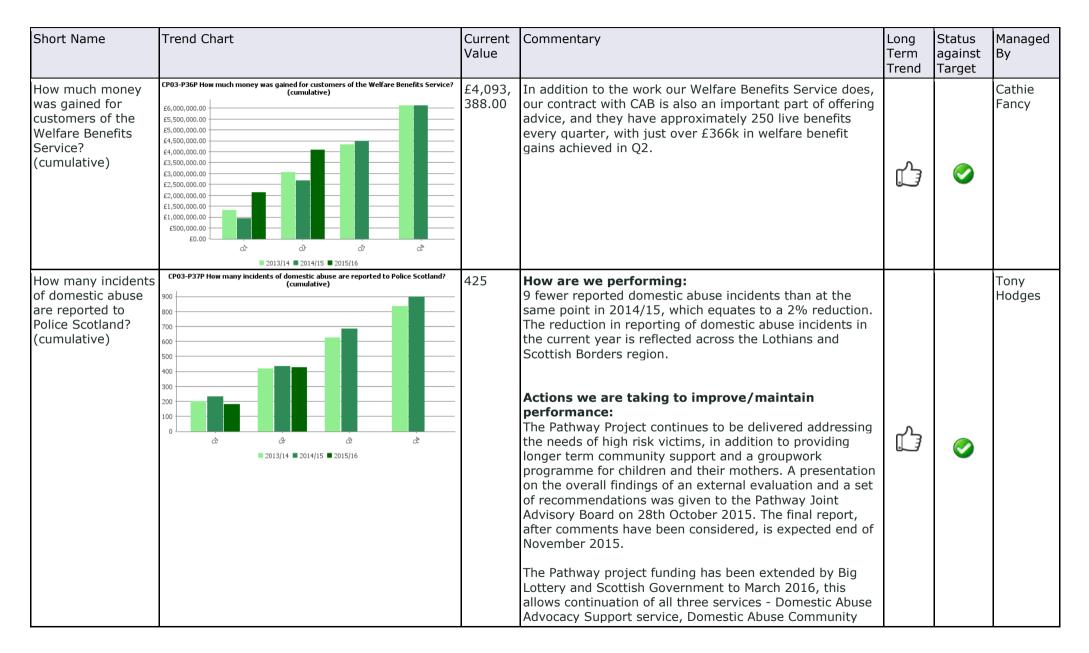
Correct at time of publication: 1 December 2015. Please note some performance indicators have at least a quarter lag in data.

Corporate Priority 3: Provide high quality support, care and protection to children, young people, adults, families and older people

Short Name	Trend Chart	Current Value	Commentary		Status against Target	Managed By
What % of people aged 65+ receive their care at home?	CP03-P02P What % of people aged 65 + receive their care at home?	26.8%	 How are we performing: In line with new business plans this indicator will, in the near future, be replaced with new measurements providing a clearer indication of performance within this area. The target has been revised downwards from Q1 2015/16, reflecting the move to Self-Directed Support (SDS) Actions we are taking to improve/maintain performance: Further investigation to identify the best indicators which will focus efforts on how to design and delivery a home care service that can help prevent those most at risk of unplanned hospital admissions will be completed within the next quarter. 	ņ		Elaine Torrance
The number of adults with self- directed care (SDS) arrangements per 1,000 population	CP03-P04P The number of adults with self-directed care arrangements per 1,000 population 7.00 6.00 5.26 5.26 5.26 5.26 5.26 5.26 5.26 5.26	5.98	 How are we performing: This PI continues to increase with all new individuals being supported using SDS and existing clients are being moved from traditional methods to SDS. April 2015 was the first year anniversary of the introduction of the SDS approach and by 2017 all individuals are expect to be working with SDS. Actions we are taking to improve/maintain performance: Additional reporting of existing clients on traditional methods is being used to assist the movement towards all clients using the SDS approach. Any reassessments are conducted using the SDS approach and the movement of this PI in an upward direction continues to be our focus. 	ŗ,		Elaine Torrance



Short Name	Trend Chart	Current Value	Commentary	Term		Managed By
What % of referrals to the Scottish Children's Reporter Administration are made through Integrated Children's Services?	CP03-P30P What % of referrals to the Scottish Children's Reporter Administration are made through Integrated Children's Services?	32%	Observations: Q1 has seen a rise in the number of referrals by social work. Note: One quarter lag in data.	ŗ,		Ann Blackie
How many people have received advice or advocacy through Welfare Benefits Service? (cumulative)	CP03-P35P How many people have received advice or advocacy through Welfare Benefits Service? (cumulative)	1,379	Observations: The statistics remain high although the percentage <i>above</i> target has reduced from 1st quarter. This would normally be expected given that this period covers the summer leave but interestingly when the statistics are reviewed for July alone they are the highest month to date. There have been an increased number of Tribunals and officers are dealing with an increasing number of <i>complex</i> cases as well as advising on a number of claims for Jobseekers following redundancies.	ţ,		Cathie Fancy



Short Name	Trend Chart	Current Value	Commentary	Term	Status against Target	Managed By
			Support Service, and the CEDAR Groupwork programme. There is currently no information from either funder as to the future availability of funding post 2016. The extension was based on excellent performance by the Pathway project and across all three services all targets and outcomes being exceeded. All three services are working on developing Exit Strategies. Multi-agency risk assessment (MARAC) has now been implemented, with the MARAC Coordinator post secured to March 2016. MARACs continue to be held every 4 weeks, and on average discuss 8 high risk cases. An early Stage 1 bid has been made to the Big Lottery for CEDAR as it fits with their 21st Century Life programme, this was then invited to proceed to a Stage 2 bid. It is expected that the full Stage 2 bid will go in before Xmas, and a decision will be given within 16 weeks of submission.			
How many crimes and offences are recorded by Police Scotland? (cumulative)	CP03-P39P How many crimes and offences are recorded by Police Scotland? (cumulative) 3,250 3,000 2,750 2,500 2,500 1,750 1,500 1,250 1,250 2,500	1,516	 How are we performing: Quarter 2 shows an overall decrease in crime by 57 offences (3.6%) compared to the same time period last year. However, there has been a month on month reduction in crimes since May 2015 and if this trend continues we should be on course to meet our target for the year. Actions we are taking to improve/maintain performance Continued delivery of the Local Policing Plan and a recent refresh of local Multi-Member Ward Plans have identified local issues and concerns in the community that will be tackled in the coming year. This includes all aspects of reported crime. Partnership work continues with a focus on preventing violence against women, reducing Antisocial Behaviour, Injury Prevention and reducing the impact of drugs and alcohol in our communities. 		I	Tony Hodges

Short Name	Trend Chart	Current Value	Commentary		Status against Target	Managed By
How much money is seized by Police Scotland? (cumulative)	CP03-P14P How much money is seized by Police Scotland? (cumulative) £1,750,000.00 £1,500,000.00 £1,250,000.00 £1,000,000.00 £500,000.00 £0.00 £0.00 £0.00 £0.00 £107,923.00 £107,920 £107,920 £107,920 £107,920 £107,920 £107,920 £107,920 £107,920 £1	£107,92 3.00	Observations: No further cash seizures or restraints in quarter 2. Proceeds of crime money is distributed to local areas via the "Cashback for Communities" Scheme, focused on youth diversionary activity. The delivery agent for Cashback for Communities, Inspiring Scotland, has been contacted to ask about flexibility with the programme moving forward to allow us to use money to meet local need. A response has been received confirming that all projected funds to 2017 will be directed towards sporting, cultural and employment programmes for children and young people. Any future change of direction after 2017 is unlikely to be considered before 2016.	Ņ		Tony Hodges