

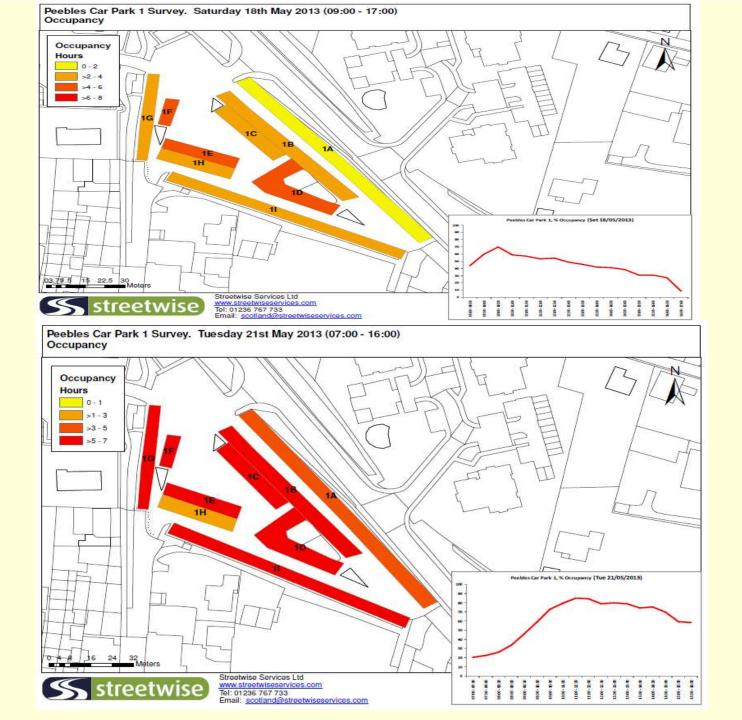
PEEBLES PARKING

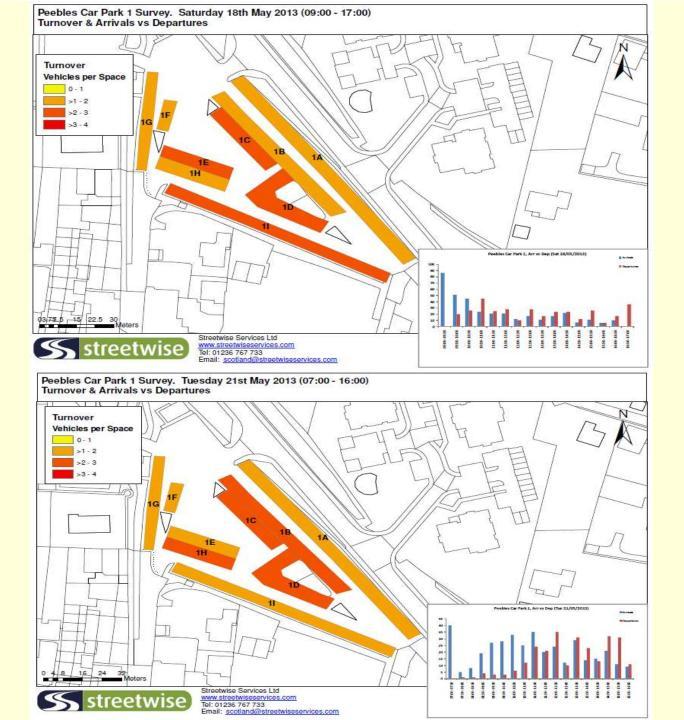
RESULTS OF PARKING & QUESTIONNAIRE SURVEYS

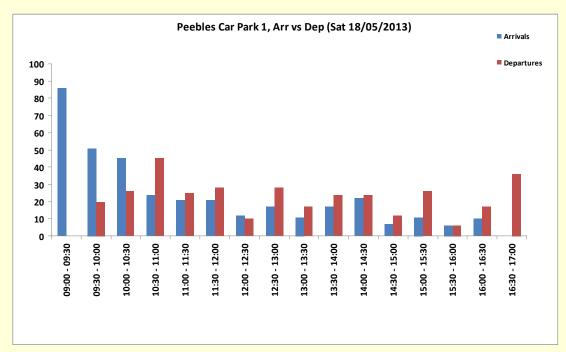
TWEEDDALE AREA FORUM Sub-group Meeting 12 June 2013

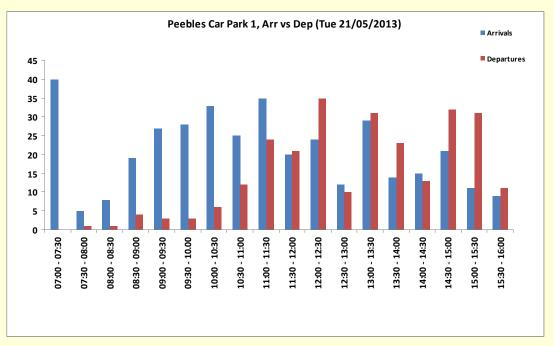
Off-Street Car Park Survey

- 1. Edinburgh Road
- 2. Greenside
- 3. Swimming Pool
- 4. Kingsmeadows







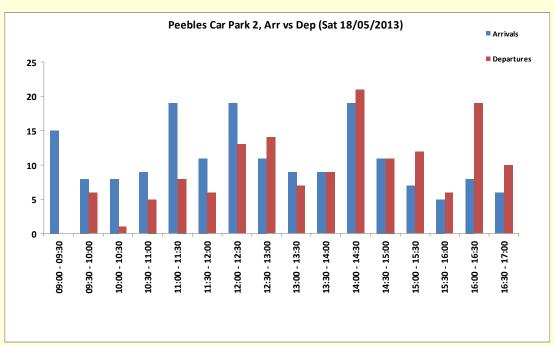


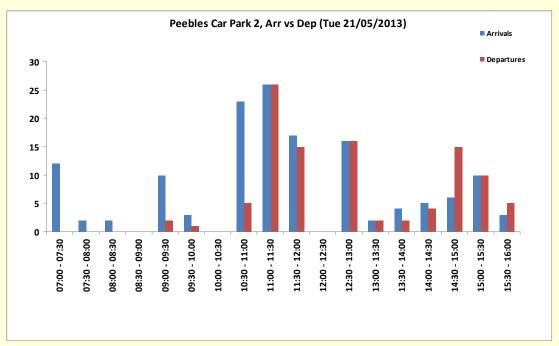
Edinburgh Road - observations

- More cars stay longer on a weekday than on a Saturday
- At times for a short time on a weekday this car park is 85% + full
- Arrivals on a weekday seem to be in the morning and departures in the afternoon; consistent with longer stay
- Arrivals and departures on a Saturday are more balanced through the day
- 40% of all weekday users stay for 5.5 hrs or more, mostly in single occupancy spaces





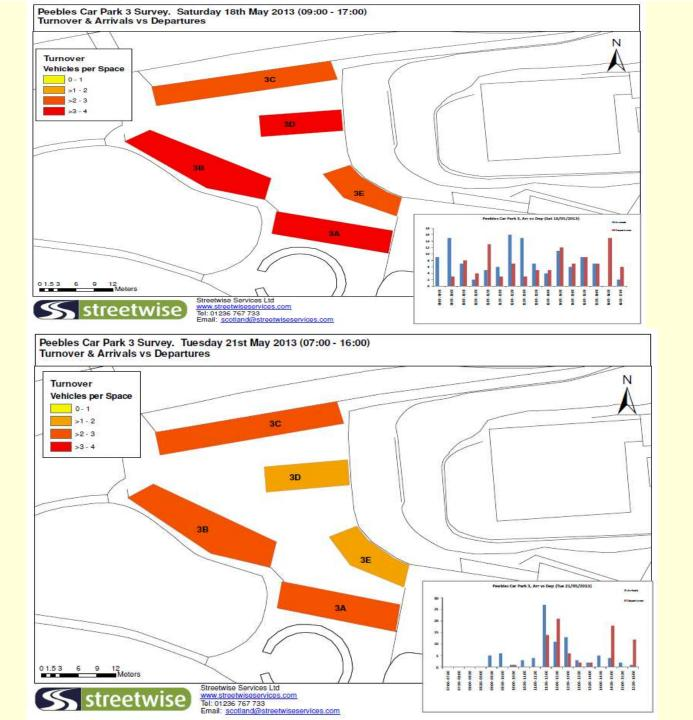


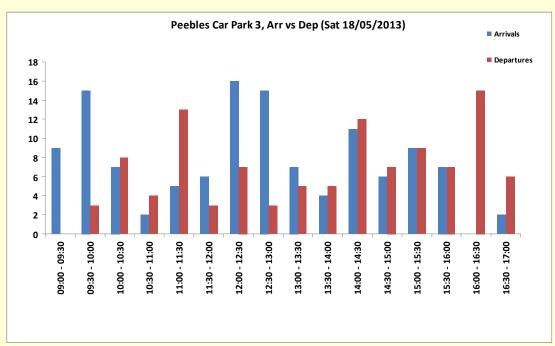


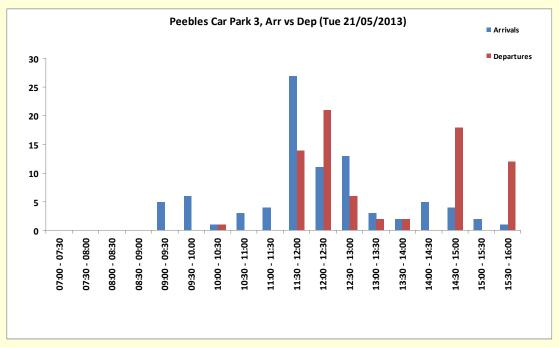
Greenside - observations

- There seems to be less turnover of cars on a weekday than on a Saturday
- For about 3 hours on both weekday and Saturday this car park is near-enough full
- Arrivals on a weekday seem to be in the morning and departures in the afternoon
- Arrivals and departures on a Saturday are more balanced through the day
- 16% of spaces on a weekday are taken up by single users staying 5.5 hours or more



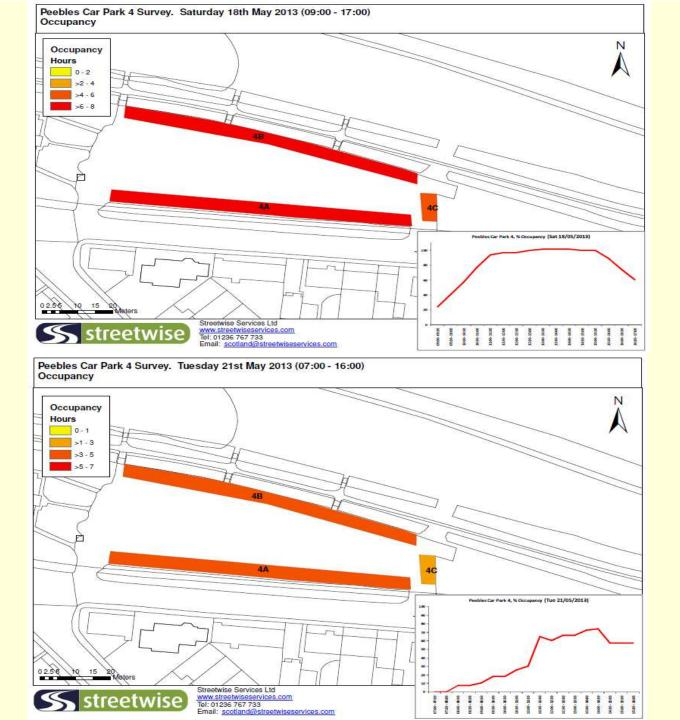




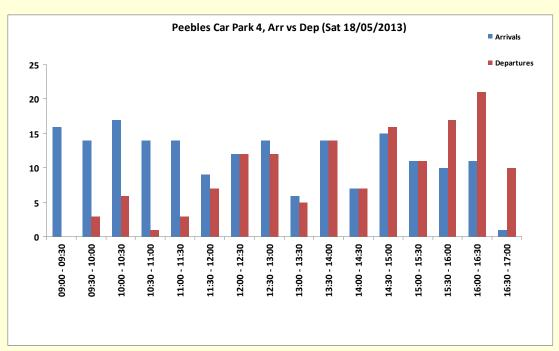


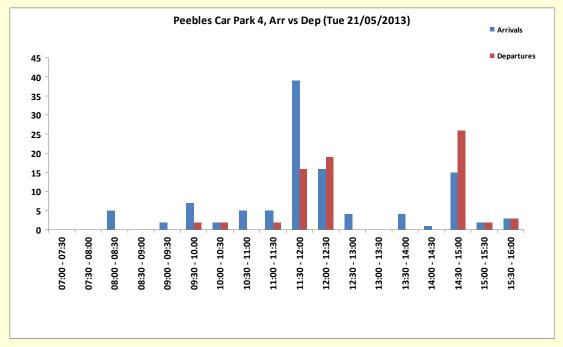
Swimming-pool - observations

- There seems to be less turnover of cars on a weekday than on a Saturday
- For about 3 hours on a Saturday afternoon this car park is full. On a weekday at the same time it is 85%+ full
- It is 11am on a weekday morning before this car-park is even half full
- Arrivals and departures on a Saturday are more balanced through the day
- Of the three paid car-parks this has the largest percentage of short-stay users on both weekdays and Saturdays







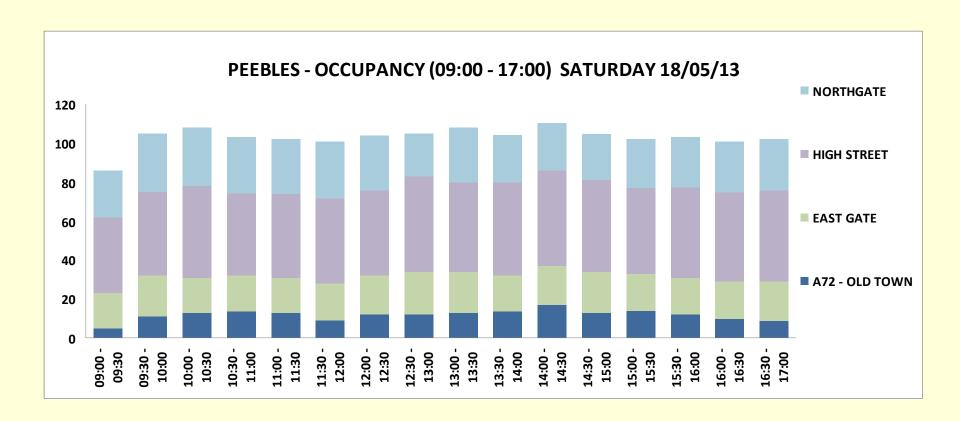


Kingsmeadows - observations

- There seems to be less turnover of cars on a weekday than on a Saturday
- For about 4 hours on a Saturday this car park is near-enough full. On a weekday it is never more than 70-75% full
- It is 12 noon on a weekday before this car-park is even half full
- Arrivals on a Saturday seem to be in the morning and departures in the afternoon; consistent with longer stay
- 27% of spaces on a Saturday are taken up by cars staying 5.5 hours or more, two thirds of these are single users

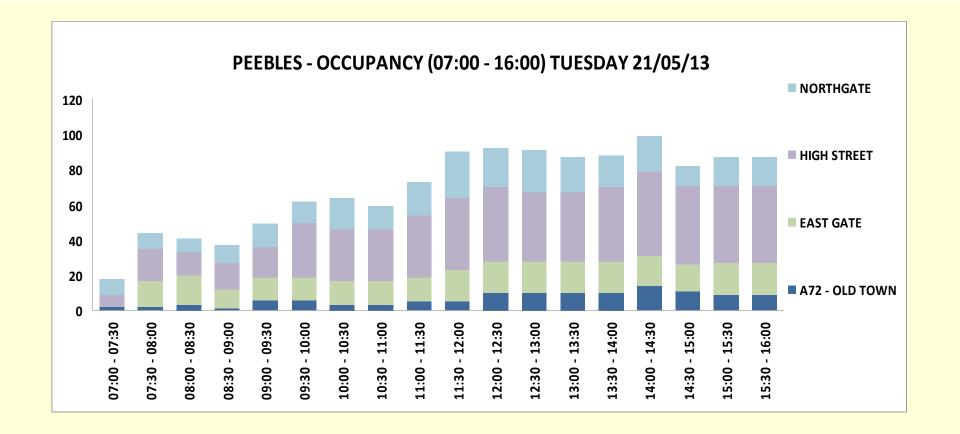
On-street Parking Survey

Old Town
Eastgate
High Street
Northgate



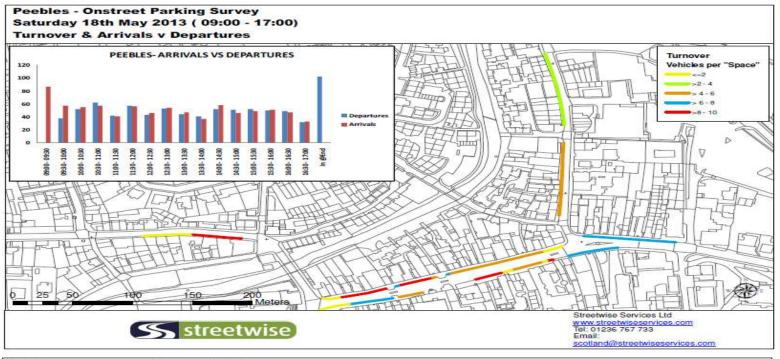
Calcula	ted car	pacity (spaces	b)	v link
		, ,	00000	, ,	,

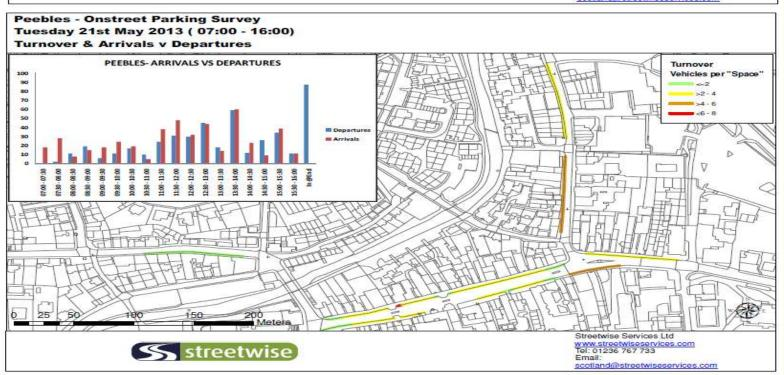
Link	Disabled	Double yellow lines	Parallel Bay	Single yellow line	Zig zag	Total
A72 - OLD TOWN	0	0	8	0	0	8
EAST GATE	0	0	23	0	0	23
HIGH STREET	4	0	48	0	0	52
NORTHGATE	0	0	37	0	0	37
Total	4	0	116	0	0	120



Calculated	capacity	(spaces)	by li	nk

Link	Disabled	Double yellow lines	Parallel Bay	Single yellow line	Zig zag	Total
A72 - OLD TOWN	0	0	8	0	0	8
EAST GATE	0	0	23	0	0	23
HIGH STREET	4	0	48	0	0	52
NORTHGATE	0	0	37	0	0	37
Total	4	0	116	0	0	120



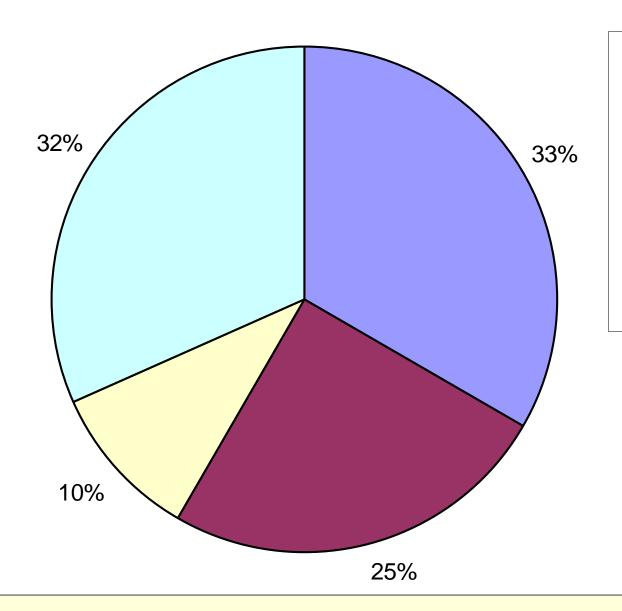


On-street parking - observations

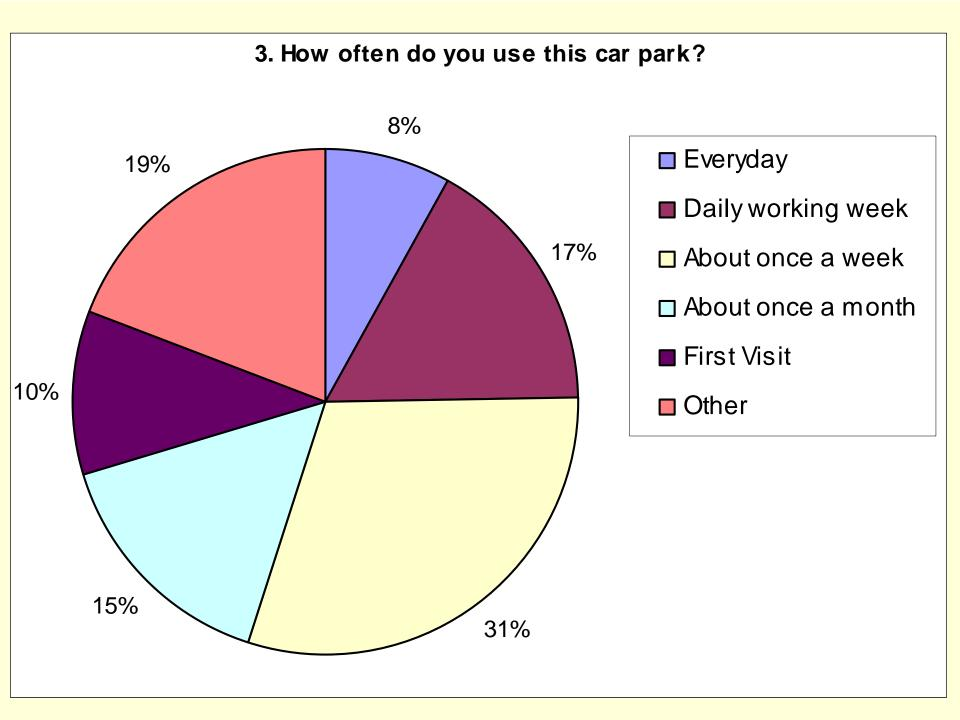
- The observed on-street places are more than 80% full on a Saturday
- The observed on-street places are, on a weekday, never more than 75-80% full
- It is 10 am on a weekday before on-street places are half full, there is little turnover
- The data says that the average length of stay on a week-day was as follows:-
 - Parking Bay1.3 hours
 - Single Yellow Line 2.8 hours
 - Double Yellow Line 1.4 hours

Questionnaire Survey

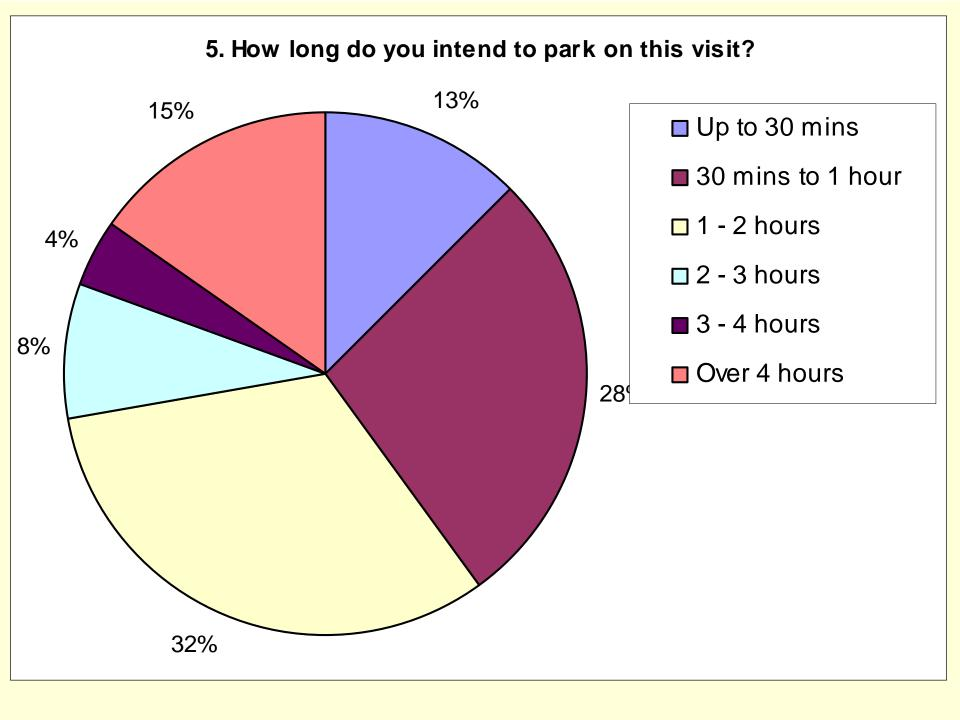
1. Where are you from?

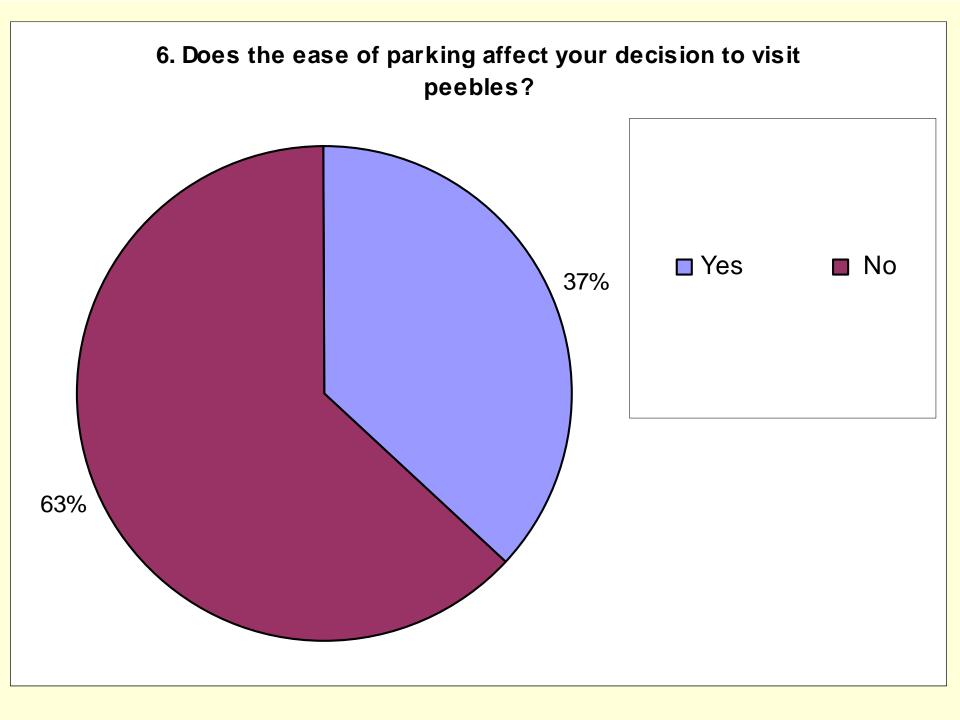


- Peebles
- Other Tweeddale town or village
- □ Other Borders town
- Outside Borders

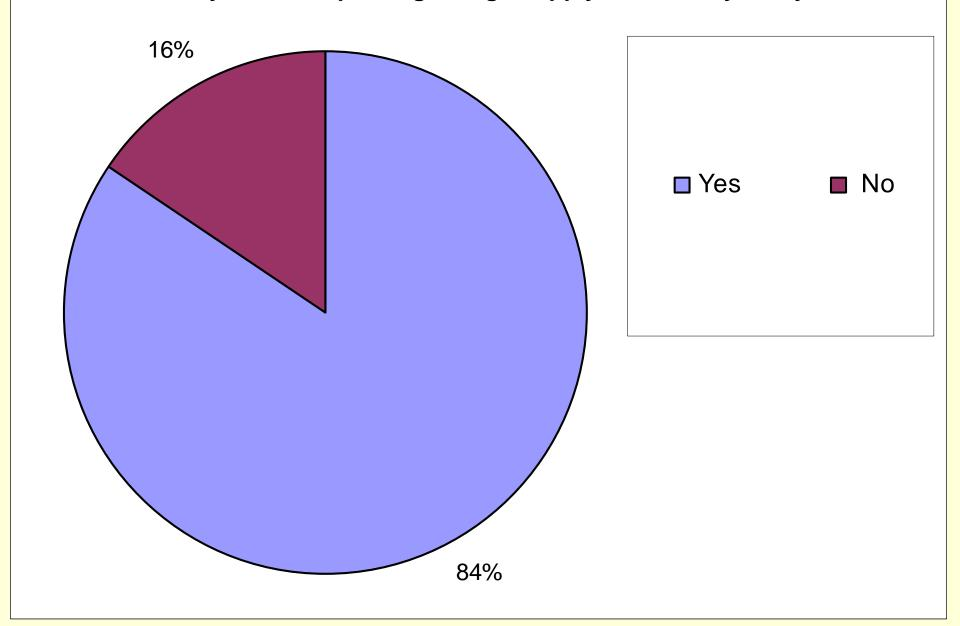


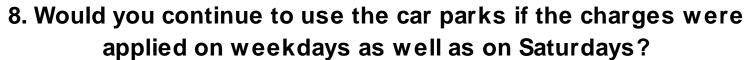
4. Can you find a space easily (regular users) 1% 10% Always ■ Usually 38% ■ Sometimes ■ Rarely 51%

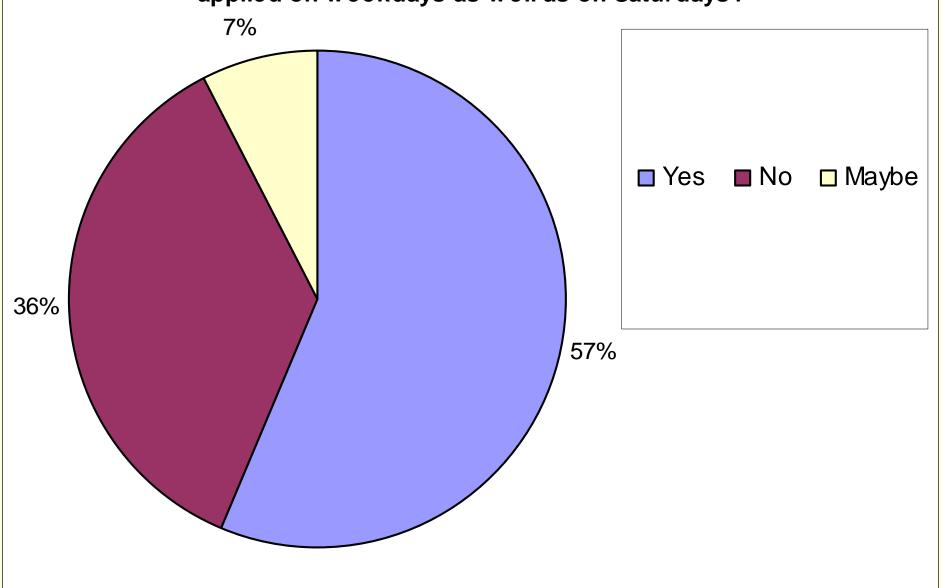




7. Are you aware parking charges apply to saturdays only?







Questionnaire to car park users - observations

- One third from Peebles, one third from outwith the Borders
- A quarter of the users are daily, a quarter are monthly or more
- Only 11% of regular users have problems finding a space
- Only 15% intend to stay longer than 4 hours
- Ease of parking does have some impact on decisions to visit the town
- Over 60% of those with an opinion would still use the car-parks if there were weekday charges

Comparison of Usage

All car parks	Sat	Tues	Capacity
Edinburgh Rd	361	375	200
Greenside	174	141	50
Swimming P	121	87	35
Kingsmeadows	185	110	62
TOTAL	841	713	347

Note: the usage figures in Sat & Tues are the number of vehicles seen in each car park on each day as a comparison. The capacity is the number of parking bays in each car park.

Car park survey

extract of commentary from Peebles Community Council

To make better sense of the information and graphics presented in the Powerpoint presentation made to the June meeting of the Tweed Area Forum, we have re-organised interpretation of one of the data sets for one of the car parks. This is to show graphically the composition of who is in the car park at each half hour slot across the day – with categorisation by variants of short-term, medium-term and long-term users.

This shows that for much of the day, forty per cent of available car parking spaces it taken up by long-term users, and that over lunch and early afternoon there is around 80 per cent capacity usage.

